

PRODUCT DATASHEET DL SLIM SQ 210 18 W 3000 K WT

DOWNLIGHT SLIM SQUARE | Flat downlights with integrated driver, square shape



AREAS OF APPLICATION

- Direct replacement for luminaires with compact fluorescent lamps
- General illumination
- Public areas
- Stairways
- Corridors
- Foyers
- Shops

PRODUCT BENEFITS

- Very slim housing
- Low installation depth
- High luminous efficacy
- Energy savings up to 60 % (compared to luminaires that use CFL lamps)
- Very homogenous light
- Functional design
- Easy installation with fast connection
- Simple installation thanks to integrated driver

PRODUCT FEATURES

- Small visible bezel
- Connector box with push wire terminal for tool-free connection
- Light guide made of non-yellowing PMMA for long lifetime



TECHNICAL DATA

Electrical data

Nominal wattage	18.00 W		
Operating mode	Electronic control gear (ECG)		
Nominal voltage	220240 V		
Power factor λ	0.50		
Mains frequency	50/60 Hz		

Luminaire control gear data

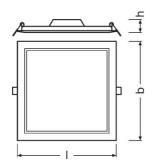
Ouput current	295 mA
ECG - Output ripple current	<6.5 %

Photometrical data

Color temperature	3000 К
Luminous flux	1530 lm
Luminous efficacy	85 lm/W
Standard deviation of color matching	<6 sdcm
Light color (designation)	Warm White
Color rendering index Ra	>80

Light technical data

Dimensions & weight



Length	225.0 mm
Width	225.0 mm
Height	30.0 mm
Product weight	527.00 g
Mounting length	210.0 mm

Mounting width	210.0 mm	
Colors & materials		
Body material	Polycarbonate (PC)	
Housing color	White	
Product color	White	
Temperatures & operating conditions		
Ambient temperature range	-2050 °C	
Lifespan		
Lifespan L70 at 25 °C	30000 h	
Number of switching cycles	50000	
Additional product data		
Mounting type	Recessed	
Mounting location	Ceiling / Wall	
Capabilities		
Dimmable	No	
Type of connection	Push button terminal, 2-pole	
LED module replaceable	Not replaceable	
Certificates & standards		
Protection class IK (shock resistance)	IK03	
Glow Wire Test according to IEC 695-2-1	650 °C	
Photobiological safety group	RG 0	

П

IP20


CE/CB/EAC

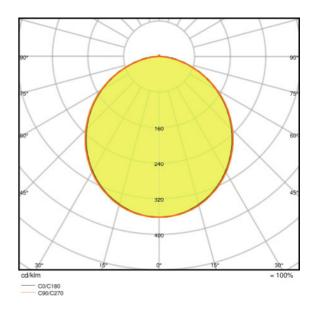
Protection class

Standards

Type of protection

Light Distribution





LDC typ cone

EQUIPMENT / ACCESSORIES

- Surface mounting frames available as accessories

LOGISTICAL DATA

Product code	Product description	Packaging unit (Pieces/Unit)	Dimensions (length x width x height)	Volume	Gross weight
4058075079335	DL SLIM SQ 210 18 W 3000 K WT	Shipping carton box 6	290 mm x 270 mm x 250 mm	19.58 dm³	3991.00 g

LDC typ polar

The mentioned product code describes the smallest quantity unit which can be ordered. One shipping unit can contain one or more single products. When placing an order, for the quantity please enter single or multiples of a shipping unit.

REFERENCES / LINKS

For Guarantee see

www.ledvance.com/guarantee

DISCLAIMER

Subject to change without notice. Errors and omission excepted. Always make sure to use the most recent release.