

### LINEAR FLEX BASIC LL LFBLL-MCRGB-24V-10S200-20



#### PRODUCT DESCRIPTION

- Voltage-based, flexible LED module
- Ideal for linear dynamic special-effect lighting
- Suitable for use where low lighting levels are required
- Dynamic colour mix within RGB LED multi-chip
- Controlled using pulse width modulation (PWM)
- Double layer circuit board with optimised thermal management
- Fixed using self-adhesive 3M adhesive tape



	,
Operating voltage	24 VDC
Nominal capacity / m	14,4 W
Nominal capacity / segment	2,88 W
LED type	SMD 5050
LED spacing	20 mm
LED quantity / m	50
Cut size	200 mm / 10 LED
Dimensions (I x w x h)	3000 x 10 x 2,1 mm
Service life	>36.000 h / L70
Tc point temperature	Tc max. +70 °C
Ambient temperature	-25 +50 °C
ESD classification	Testing severity level 1



#### **CONNECTION-RELATED INFORMATION**

Pad dimensions (I x w)	1,6 x 1,6 mm
Quantity of pads	4
Max. wire cross section	0,5 mm <sup>2</sup>
Max. assembly length [m]	6

#### **FULFILLMENT OF STANDARDS**

EN 62031:2015	2011/65/EU	referring to
EN 62471:2009	2009/125/EU	IEC 62717







#### **SPECIFIC DATA OVERVIEW**

Item no.	Light colour	Wavelength	Typical lumen / m	Control	Operating voltage
	Red	618 nm - 625 nm	118 lm	Common anode (CA)	24 VDC
9009038	Green	520 nm - 525 nm	299 lm	Common anode (CA)	24 VDC
	Blue	458 nm - 463 nm	71 lm	Common anode (CA)	24 VDC

#### **PHOTOMETRIC DATA**

Item no.	Light	Typical	Wavelength	Typical luminous	Luminous flux	CRI	Beam
item no.	colour	wavelength	tolerance	flux / m	tolerance	(Ra)	angle
	Red	622 nm	618 nm - 625 nm	118 lm	± 16 %	-	120°
9009038	Green	523 nm	520 nm - 525 nm	299 lm	± 15 %	-	120°
	Blue	461 nm	458 nm - 463 nm	71 lm	± 20 %	-	120°







#### **ELECTRICAL DATA**

Item no.	Nominal voltage	Typical capacity / m	Typical current / m	Current tolerance
	24 VDC	4,8 W	0,20 A	± 10 %
9009038	24 VDC	4,8 W	0,20 A	± 10 %
	24 VDC	4,8 W	0,20 A	± 10 %

#### THERMAL DATA

Item no.	Service life	Rated service life	tc rated	tp rated	Ambient temperature	Storage temperature
9009038	>36.000 h	L70 B10	70 °C	65° C	-25 +50 °C	-20 +65 °C

#### **FURTHER INFORMATION**

Item no.	Max. feed-in length	Max. bending radius	IP rating	Water protection	Fixture
9009038	6000 mm	30 mm	IP 00	_	self-adhesive

#### PRODUCT KEY DESCRIPTION

LFBML	SW800	24V	5S100	20
category	photometrical	voltage- / current-	layout code	protection
	Code	based		class

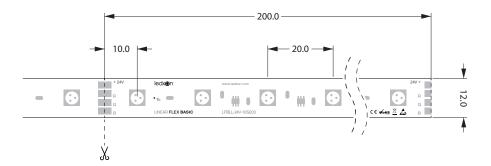


# LINEAR FLEX BASIC LL LFBLL-MCRGB-24V-10S200-20



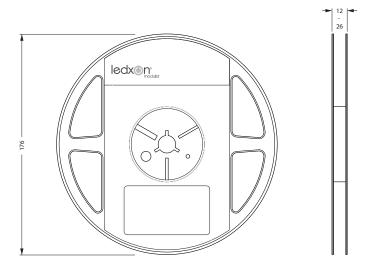
#### **DIMENSIONS**

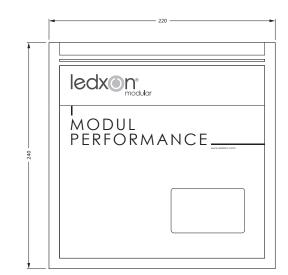
Item no.	Length	Width	Height	Cut size	LED / cut size	LED / m	LED spacing
9009038	3000 mm	10 mm	2,1 mm	200 mm	10 pcs.	50 pcs.	20 mm



#### **ORDER INFORMATION**

Item no.	Item description	Packaging unit (PU)	Ordering unit (OU)	Weight gross / PU	Dimensions / PU length x width x height
9009038	LFBLL-MCRGB-24V-10S200-20	1 roll = 3 m	1 metre	101 g	240 mm x 220 mm x 15,5 mm







## LINEAR FLEX BASIC LL LFBLL-MCRGB-24V-10S200-20



#### **INFORMATION ON SERVICE LIFE**

The maximum Tc/Tp temperature is a crucial factor for the service life information relating to ledxon LED modules.

If the permitted limits are exceeded, this shall significantly reduce the service life and may even result in the destruction of the modules.

The expected service life of >36,000 hours represents a purely statistical parameter. (L70/B10 at Tp = 65°C)

For optimum operation of ledxon LED modules, we recommend installation only on rigid and stationary surfaces.

The heatsink must provide for sufficient heat dissipation such that the maximum permitted temperature is not exceeded at the Tc point.

The temperatures at the Tc point must be measured in accordance with the specifications stated in EN 60598-1.

#### INFORMATION ON PHOTOMETRIC AND ELECTRICAL DATA

Capacity coordinates and tolerances in accordance with CIE 1931

Measurement environment temperature: ta = 25°

Measurement tolerance for colour coordinates (x / y) +/- 0.005

The maximum permitted operating voltage must not be exceeded. Otherwise a reduction in service life or a failure may occur.

All ledxon LED modules can be dimmed using PWM (pulse width modulation).

#### SAFETY AND INSTALLATION INFORMATION

When installing flexible LED modules, the maximum permitted bend radius must be not be fallen short of.

Bending these modules laterally results in damage to the printed circuit board.

In order to ensure optimum adherence for the double-sided 3M adhesive tape, ledxon recommends installing the modules only on dry, clean surfaces that are free of grease, oil and silicone. ledxon does not accept any liability for the correct adhesion of the LED modules. When installing ledxon LED modules, standard ESD safety precautions must be complied with.

ledxon flexible LED modules are delivered without cabling. These modules are electrified by soldiering leads onto the soldering pads provided. The maximum permitted cable cross-section must be observed in this process. Here, the soldering temperature of 270°C for a maximum of 10 seconds must not be exceeded. ledxon modules that are equipped with LED types SMD 5050 and 5630 are subject to photobiological risk group 1.

