Features

Regulated

Converter

- Long 5 year warranty
- 2MOPP/250VAC

Suitable for built in Class II applications

- Wide input voltage range (85-264VAC)
- Low leakage current (<100µA)
- 5000m operation
- Active power factor correction

Description

The RACM150-S(/F) is a compact 4" x 2" high efficiency AC/DC power supply with 2xMOPP safety approval for medical applications. These space saving enclosed power supplies have a universal input voltage range (85-264VAC), 4kVac isolation, require no minimum load and can be used at ambient temperatures of between -25°C and +80°C. The 12V, 15V, 24V or 48V output voltages are fully protected and have tolerances of less than $\pm 0.2\%$ over the entire input voltage range and less than $\pm 0.5\%$ over the entire load range. The RACM150-S(/F) series is certified to medical safety standard IEC/ES/EN-60601-1 3rd Edition and with less than 100µA leakage current. It has a built-in Class B EMI filter and comes with a five year warranty.

Selection Guide						
Part Number	Input Voltage Range [VAC]	Output Voltage [VDC]	Output Current [A] 115/230VAC	Efficiency typ. [%]	max. cont. Power Rating [W] 115/230VAC	Max. Cap. Load ⁽¹⁾ [µF]
RACM150-12S	85-264	12	10.0 / 10.84	91	120 / 130	10400
RACM150-15S	85-264	15	8.33 / 9.0	92	125 / 135	6600
RACM150-24S	85-264	24	5.2 / 5.63	92	125 / 135	2600
RACM150-48S	85-264	48	2.5 / 2.71	91	120 / 130	650
RACM150-12S/F (1)	85-264	12	12.5	91	150	10400
RACM150-15S/F (1)	85-264	15	10.0	92	150	6600
RACM150-24S/F (1)	85-264	24	6.25	92	150	2600
RACM150-48S/F (1)	85-264	48	3.13	91	150	650



2MOPP 250VAC

RECO

RACM150

150 Watt

Enclosed

Case Style

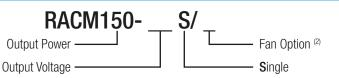
Single Output

AC/DC Converter

Notes:

Note1: Max Cap Load is tested at minimum input and full resistive load

Model Numbering



Notes:

Note2: with suffix "/F" = mounted fan (Please note that removing the fan from the /F version will not give the same performance as the equivalent fanless type. The two versions are not identical) without suffix, without fan

Examples:

IEC/EN60601 certified ANSI/AAMI ES60601 certified EN55011 certified CISPR11 FCC Part 15

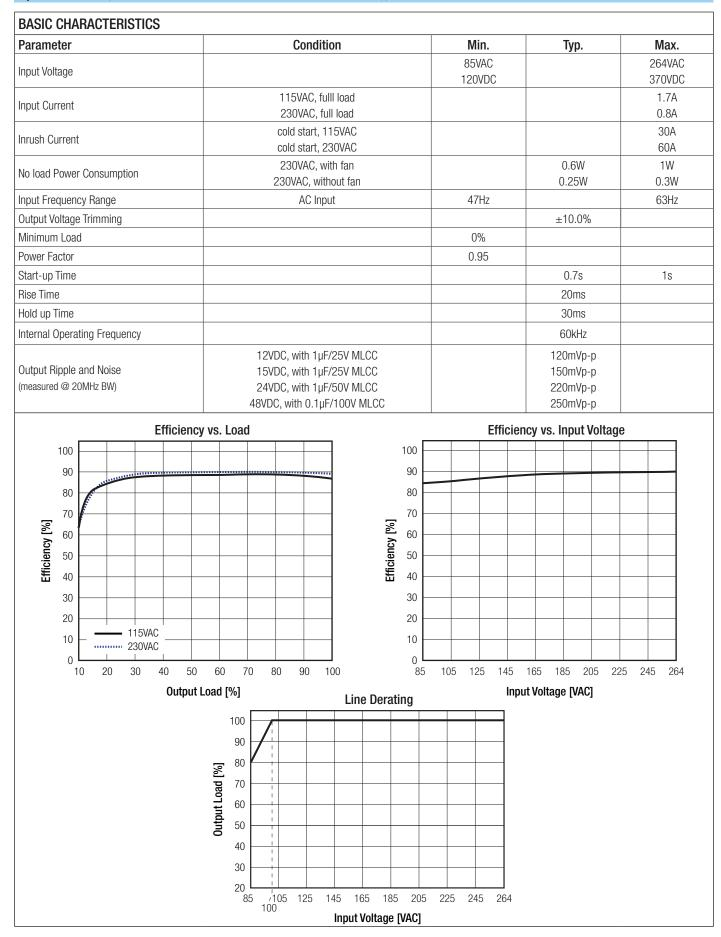
C E FC

www.recom-power.com

Specifications (measured @ Ta= 25°C, 230VAC, full load and after warm-up)

RACM150

Series



RACM150 Series

Specifications (measured @ Ta= 25°C, 230VAC, full load and after warm-up)

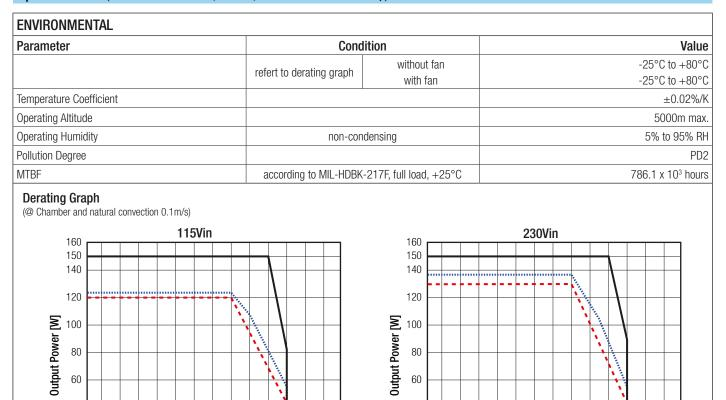
REGULATIONS		
Parameter	Condition	Value
Output Accuracy	230VAC, full load	±1.0%
Line Regulation	low line to high line, full load	±0.2%
Load Regulation	0% to 100% load	0.1% typ. / 0.5% max.
Transient Peak Deviation	load step from 50% - 75% change at 2.5A/µs	3.0% Vout max.
Transient Recovery Time	load step from 50% - 75% change at 2.5A/µs	500µs typ.
Deviation vs. Load 0.75 0.5 0.25 0.25 0.25 0.25 -0.5 -0.75 -1		100

PROTECTIONS			
Parameter	Cond	ition	Value
Input Fuse	internal line	and neutral	T3.15A / 250VAC, slow blow type
Short Circuit Protection (SCP)			continuous, auto-recovery
Over Load Protection (OLP)	% of lout ra	ed (Hiccup)	115% min. / 150% max.
Over Voltage Protection (OVP)	% of Vout nom	inal (Latch off)	115% min. / 135% max.
		I/P to O/P	4kVAC
Isolation Voltage (5)	tested for 1 minute	I/P to Case	2kVAC
		O/P to Case	2kVAC
Isolation Resistance	500	/DC	100MΩ min.
Insulation Grade			reinforced
Leakage Current	264	/AC	100µA max.
Means of Protection	working voltage 2	50VAC/continuous	2MOPP
Medical Device Classification			built-in power supply
Internal	clear	ance	>8.0mm
ווופווומו	cree	bage	>8.0mm
	cree	page	>8.

Note5: For repeat Hi-Pot testing, reduce the time and/or the test voltage

RACM150 Series

Specifications (measured @ Ta= 25°C, 230VAC, full load and after warm-up)



40

20

0

RACM150-xxS/F

---- RACM150-xxS (xx=12,48)

-25-20-10 0 10 20 30 40 50 60 70

Ambient Temperature [°C]

80 90 100 110

SAFETY AND CERTIFICATIONS			
Certificate Type (Safety)	Report / File Number	Standard	
Medical Electric Equipment, General Requirements for Safety and Essential Performance	E314885	CAN/CSA-C22.2 No. 60601-1:14 ANSI/AAMI ES60601-1:2005 + A2:2010	
Medical Electric Equipment, General Requirements for Safety and Essential Performance (CB Scheme)	1408016004	IEC60601-1:2005 + C2:2007, 3rd Edition EN60601-1:2006	
Information Technology Equipment - General Requirements for Safety (LVD)		EN60950-1:2006 + A2:2013	
Information Technology Equipment - General Requirements for Safety	TW1708008-001	IEC60950-1:2005, 2nd Edition + A2:2013	
EAC	RU-AT.49.09571	TP TC 004/2011 TP TC 004/2011	
RoHs2+		RoHS-2011/65/EU + AM-2015/863	
EMC Compliance (Medical)	Conditions	Standard / Criterion	
Medical electrical equipment - Part 1-2: General requirements for basic safety and essential performance - Collateral standard: Electromagnetic compatibility - Requirements and tests		EN60601-1-2:2015	
Industrial, scientific and medical equipment - Radio frequency disturbance characteristics -		EN55011:2009 + A1:2010	
Limits and methods of measurement		Class B Conducted, Class A Radiated	
Industrial, scientific and medical equipment - Radio frequency disturbance characteritics -		CISPR11:2009 + A1:2010	
Limits and methods of measurement		Class B Conducted, Class A Radiated	

continued on next page

40

20

0

RACM150-xxS/F

-25-20-10 0

- - RACM150-xxS (xx=12,48)

10 20 30 40 50 60 70

Ambient Temperature [°C]

80 90 100 110

RACM150 Series

Specifications (measured @ Ta= 25°C, 230VAC, full load and after warm-up)

RECOM

AC/DC Converter

EMC Compliance (Medical)	Conditions	Standard / Criterion
ESD Electrostatic discharge immunity test	Air ±15kV; Contact ±8kV	IEC61000-4-2:2008
Radiated, radio-frequency, electromagnetic field immunity test	10V/m (80-2700MHz) 27V/m (385MHz) 28V/m (450MHz)	IEC61000-4-3:2006 + A2:2010
Fast Transient and Burst Immunity	AC Power Port: ±2kV	IEC61000-4-4:2012
Surge Immunity	AC Port: $\begin{array}{c} L-N=\pm 1kV\\ L-GND=\pm 2kV \end{array}$	IEC61000-4-5:2005
Immunity to conducted disturbances, induced by radio-frequency fields	6Vr.m.s	IEC61000-4-6:2013
Power Frequency Magnetic Field	50Hz, 30A/m	IEC61000-4-8:2009
Voltage Dips and Interruptions	Dips: >95%; 30%; Interruptions >95%	IEC61000-4-11:2004
Limits of Harmonic Current Emissions		EN61000-3-2:2005 + A2:2009, Class D
Limits of Voltage Fluctuations and Flicker		EN61000-3-3:2013
Limitations on the amount of electromagnetic intererence allowed from digital & electronic devices		47CFR FCC Part 15 Subpart B, Class B
Methods of Measurement of Radio-Noise Emissions from Low-Voltage Electrical and Electronic Equipment in the Range of 9 kHz to 40 GHz		ANSI C63.4:2014
EMC Compliance (Industrial)	Conditions	Standard / Criterion
Electromagnetic compatibility of multimedia equipment – Emission Requirements		EN55032:2015+AC:2013, Class B
Electromagnetic compatibility of multimedia equipment – Emission Requirements Information technology equipment - Immunity characteristics - Limits and methods of measurement		EN55032:2015+AC:2013, Class B EN55024:2010+A1:2015
Information technology equipment - Immunity characteristics - Limits and methods of	Air ±8kV; Contact ±6kV	
Information technology equipment - Immunity characteristics - Limits and methods of measurement	Air ±8kV; Contact ±6kV 3V/m (80-1000MHz) 20V/m (80-1000MHz) 3V/m (1-2.5GHz) 10V/m (1-2.5GHz)	EN55024:2010+A1:2015
Information technology equipment - Immunity characteristics - Limits and methods of measurement ESD Electrostatic discharge immunity test	3V/m (80-1000MHz) 20V/m (80-1000MHz) 3V/m (1-2.5GHz)	EN55024:2010+A1:2015 IEC61000-4-2:2008, Criteria A
Information technology equipment - Immunity characteristics - Limits and methods of measurement ESD Electrostatic discharge immunity test Radiated, radio-frequency, electromagnetic field immunity test	3V/m (80-1000MHz) 20V/m (80-1000MHz) 3V/m (1-2.5GHz) 10V/m (1-2.5GHz)	EN55024:2010+A1:2015 IEC61000-4-2:2008, Criteria A IEC61000-4-3:2006 + A2:2010, Criteria A
Information technology equipment - Immunity characteristics - Limits and methods of measurement ESD Electrostatic discharge immunity test Radiated, radio-frequency, electromagnetic field immunity test Fast Transient and Burst Immunity	3V/m (80-1000MHz) 20V/m (80-1000MHz) 3V/m (1-2.5GHz) 10V/m (1-2.5GHz) DC Port: ±2kV	EN55024:2010+A1:2015 IEC61000-4-2:2008, Criteria A IEC61000-4-3:2006 + A2:2010, Criteria A IEC61000-4-4:2012, Criteria A
Information technology equipment - Immunity characteristics - Limits and methods of measurement ESD Electrostatic discharge immunity test Radiated, radio-frequency, electromagnetic field immunity test Fast Transient and Burst Immunity Surge Immunity	3V/m (80-1000MHz) 20V/m (80-1000MHz) 3V/m (1-2.5GHz) 10V/m (1-2.5GHz) DC Port: ±2kV DC Port: ±1kV	EN55024:2010+A1:2015 IEC61000-4-2:2008, Criteria A IEC61000-4-3:2006 + A2:2010, Criteria A IEC61000-4-4:2012, Criteria A IEC61000-4-5:2014, Criteria A
Information technology equipment - Immunity characteristics - Limits and methods of measurement ESD Electrostatic discharge immunity test Radiated, radio-frequency, electromagnetic field immunity test Fast Transient and Burst Immunity Surge Immunity Immunity to conducted disturbances, induced by radio-frequency fields	3V/m (80-1000MHz) 20V/m (80-1000MHz) 3V/m (1-2.5GHz) 10V/m (1-2.5GHz) DC Port: ±2kV DC Port: ±1kV DC Power Port 3V + 20V 50Hz/60Hz 1A/m	EN55024:2010+A1:2015 IEC61000-4-2:2008, Criteria A IEC61000-4-3:2006 + A2:2010, Criteria A IEC61000-4-4:2012, Criteria A IEC61000-4-5:2014, Criteria A IEC61000-4-6:2013, Criteria A
Information technology equipment - Immunity characteristics - Limits and methods of measurement ESD Electrostatic discharge immunity test Radiated, radio-frequency, electromagnetic field immunity test Fast Transient and Burst Immunity Surge Immunity Immunity to conducted disturbances, induced by radio-frequency fields Power Frequency Magnetic Field	3V/m (80-1000MHz) 20V/m (80-1000MHz) 3V/m (1-2.5GHz) 10V/m (1-2.5GHz) DC Port: ±2kV DC Port: ±1kV DC Power Port 3V + 20V 50Hz/60Hz 1A/m 50Hz/60Hz 10A/m Dips: >95%; 60%; 30%	EN55024:2010+A1:2015 IEC61000-4-2:2008, Criteria A IEC61000-4-3:2006 + A2:2010, Criteria A IEC61000-4-4:2012, Criteria A IEC61000-4-5:2014, Criteria A IEC61000-4-6:2013, Criteria A IEC61000-4-8:2009, Criteria A IEC61000-4-11:2004, Criteria A

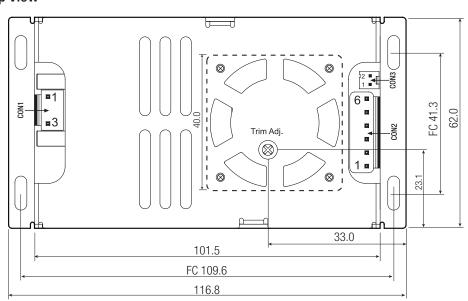
DIMENSION and PHYSICAL CHARACTERISTICS			
Parameter	Туре	Value	
Material	enclosed	aluminum	
Dimension (Ly)(MyH)	with Fan	116.8 x 62.0 x 49.2mm	
Dimension (LxWxH)	without Fan	116.8 x 62.0 x 39.2mm	
Waight	with Fan	270g	
Weight	without Fan	255g	
		· · · · · · · · · · · · · · · · · · ·	

continued on next page

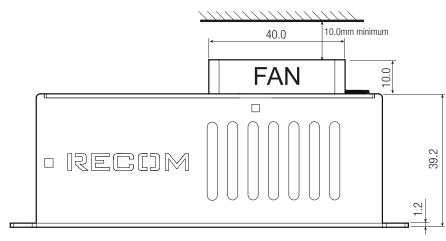
RACM150 Series

Specifications (measured @ Ta= 25°C, 230VAC, full load and after warm-up)

Dimension Drawing (mm) Top View



Side View



AC Input Connector CON1 Pin1 Line Pin3 Neutral Mates with JST housing: VHR-3N

JST crimp terminals: SVH-21T-P1.1

DC Ouptut Connector CON2

Pin1,2,3 -Vout **Pin4,5,6**+Vout Mates with JST housing: VHR-6N JST crimp terminals: SVH-21T-P1.1

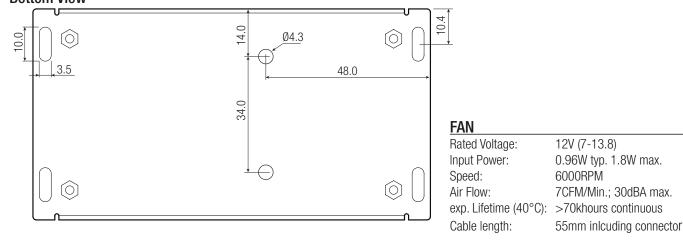
FAN Ouptut Connector CON3

Pin1 -Fan Pin2 +Fan Mates with

Molex housing: 22-01-1022 Molex crimp terminals: 2759

Tolerance: ±0.5mm FC: fixing center

Bottom View



RACM150 Series

Specifications (measured @ Ta= 25°C, 230VAC, full load and after warm-up)

PACKAGING INFORMATION			
Parameter	Туре	Value	
Packaging Dimension (LxWxH)	cardboard Box	418 x 308 x 105mm	
Packaging Quantity		10pcs	
Storage Temperature Range		-40°C to +80°C	
Storage Humidity	non-condensing	5% to 95% RH	

The product information and specifications may be subject to changes even without prior written notice. The product has been designed for various applications; its suitability lies in the responsibility of each customer. The products are not authorized for use in safety-critical applications without RECOM's explicit written consent. A safety-critical application is an application where a failure may reasonably be expected to endanger or cause loss of life, inflict bodily harm or damage property. The applicant shall indemnify and hold harmless RECOM, its affiliated companies and its representatives against any damage claims in connection with the unauthorized use of RECOM products in such safety-critical applications.