Effective April 2019 Supersedes October 2017

XVM Supercapacitors 16 V, 65 F module



Description

Eaton supercapacitors are unique, ultra-high capacitance devices utilizing electrochemical double layer capacitor (EDLC) construction combined with new, high performance materials. This combination of advanced technologies allows Eaton to offer a wide variety of capacitor solutions tailored to specific applications.

The 16 V XVM supercapacitor module offers a means to easily achieve higher voltage, power or discharge time through series or parallel connection of multiple modules.

Features

- Compact size for easy mounting as replacement for, or in conjunction with a 12 V battery
- Series or parallel connection of multiple modules for higher voltage, power or discharge time
- High reliability, green solution for pulse or backup power applications
- Maintenance free
- UL recognized

Applications

- Industrial computer and emergency backup energy
- Battery assist engine starting, especially for cold or frequent starts
- Graceful system shutdown for robotics, PLCs and electrical switches



Technical Data 10105 Effective April 2019

Ratings

Capacitance	65 F
Working voltage	16.2 V
Surge voltage	17 V
Capacitance tolerance	0% to +20% (+20 °C)
Operating temperature range	-40 °C to +65 °C

Specifications

Capacitance ¹ (F)	Part Number	Maximum initial DC ESR¹ (mΩ) (Equivalent Series Resistance)	Max continuous current (A)	Max leakage current ¹ (mA)	Max power ² (kW)	Stored energy ³ (Wh)	Typical mass (kg)
65	XVM-16R2656-R	22	20	23	3.0	2.4	0.75

Capacitance, ESR and Leakage current are all measured according to IEC 62391-1 at +20 °C
Max. Power = Working Voltage² / 4 / DC ESR
Stored energy = ½ Capacitance x Working Voltage² / 3600

Performance

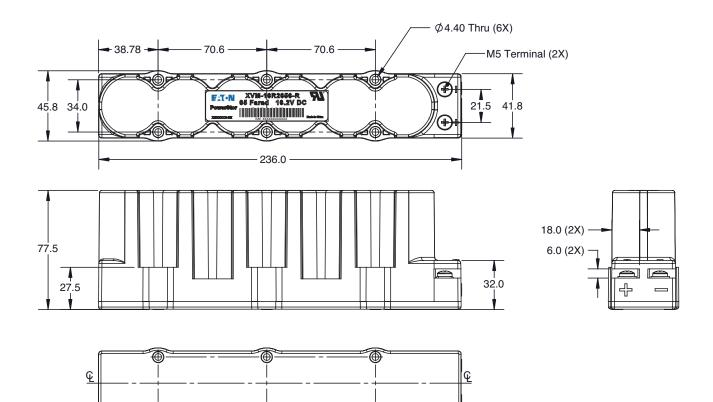
Parameter	Capacitance change (% of initial value)	ESR (% of initial value)
Life (1500 hours @ +65 °C @ 16.2 Vdc)	< 20%	≤ 200%
Storage life- (Uncharged, non-condensing atmosphere, 1 year @ -40 °C to +70 °C)	≤ 5%	≤ 10%

Safety and certifications

Regulatory	UL810A recognized file: MH46887
Environmental	IP54, RoHS, Halogen free
Vibration specification	IEC 60068-2-6
Shock specification	IEC 60068-2-27, -29
Cooling	Natural convection

XVM Supercapacitors 16 V, 65 F module

Dimensions- mm



⊕

Mechanical specifications

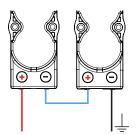
- Terminal Screws: M5 Philslot, Nickel-Plated Brass Max Torque 4N•m
- Mounting Points: Six, Brass Reinforced, Accommodate M4 Screws, Min Length 27.5 mm Max Torque 4N•m

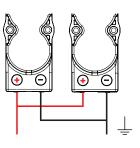
⊕

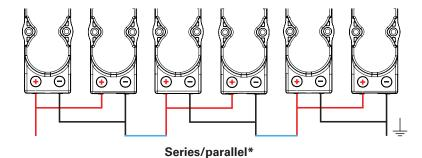
⊕

Mounting Orientation: No Restriction

Wiring configuration examples







48.6 V, 43.3 F, 40 A

Series* 32.4 V, 32.5 F, 20 A

Parallel 16.2 V, 130 F, 40 A

* Maximum operating voltage 640 V.

Part numbering system

XVM	-16R2	65	6	-R
Family Code	Voltage (V) R = decimal	Capacitance (µF)		
		Value	Multiplier	Standard product
XVM = Family code	16R2 = 16.2 V	Example 656 = 65 x 10^6 (µF) or 65 F		

Packaging information

• Standard packaging: Bulk, 1 part per box 10 boxes per carton

Part marking

- Manufacturer
- Capacitance (F)
- Working voltage (V)
- Family code (or part number)
- Polarity

Life Support Policy: Eaton does not authorize the use of any of its products for use in life support devices or systems without the express written approval of an officer of the Company. Life support systems are devices which support or sustain life, and whose failure to perform, when properly used in accordance with instructions for use provided in the labeling, can be reasonably expected to result in significant injury to the use.

Eaton reserves the right, without notice, to change design or construction of any products and to discontinue or limit distribution of any products. Eaton also reserves the right to change or update, without notice, any technical information contained in this bulletin.

Eaton

Electronics Division 1000 Eaton Boulevard Cleveland, OH 44122 United States www.eaton.com/electronics



© 2019 Eaton All Rights Reserved Printed in USA Publication No. 10105 BU-SB13542 April 2019

Eaton is a registered trademark.

All other trademarks are property of their respective owners.