


EVL80WLED-STCH03

80W-1A primary side current loop control LED driver with STCH03 for street lighting applications

Data brief



Features

• Input voltage: Vin: 90 - 265 Vrms, f: 45-66 Hz

LED string range: [40 -80] V / 1A

Output current ripple < 50 mA

Fast startup: <300 ms

High power factor, low THD (<5%)

No-load: < 0.5 W @ 230 Vin

Average Full load efficiency: >90%

Short-circuit protection with auto-restart

LED string open with auto-restart

 Acc.toEN61000-3-2Class-C or JEITA-MITI Class-C

 EMI: Acc. To EN55022 class B - conducted emissions

Safety: Acc. to EN60065C

Description

The EVL80WLED-STCH03 demonstration board implements a wide range 80 W - LED driver for street lighting applications with a primary current sensing control loop.

The LED driver is a fixed current source with a very fast start-up time, protections to short-circuit and to open load. The board is optimized to supply an LED string load in the range from 40 V to 80V with a fixed 1 A current source with a very low current ripple.

Due to current primary side STCH03 control loop, the output stage is composed of a simple diode rectification and the output capacitor.

Form factor is compatible with street lighting application.

At full load the efficiency is above the 90% at nominal voltages and remains very close to this value till half the load.

Output short-circuit and no-load protections are auto-restart for a safe operation in lighting environment.

Low input power is there at no-load conditions.

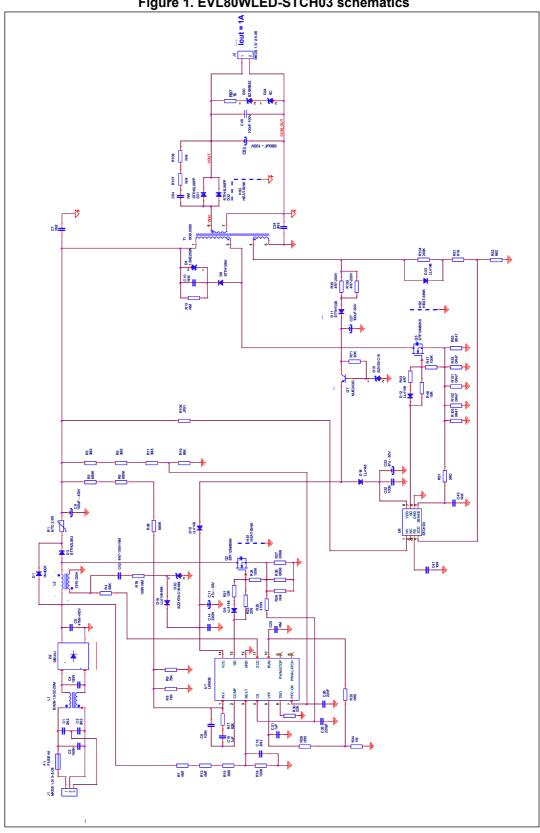


Figure 1. EVL80WLED-STCH03 schematics



1 Efficiency and THD

Figure 2. Efficiency vs. Vin

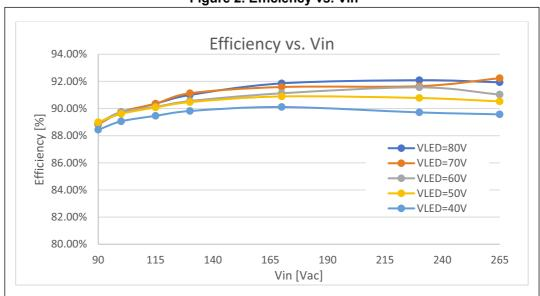
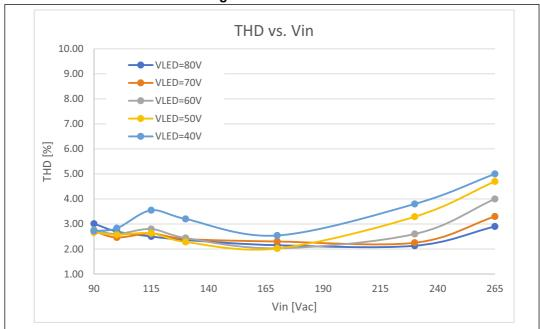


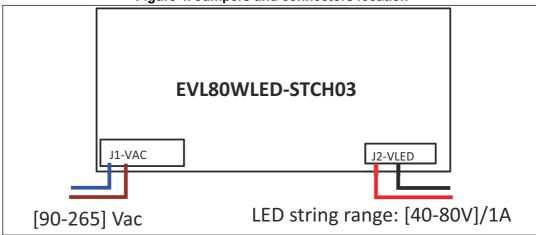
Figure 3. THD vs. Vin



Board description EVL80WLED-STCH03

2 Board description

Figure 4. Jumpers and connectors location



3 Waste and recycling

The evaluation board is not to be disposed of as urban waste. At the end of its life cycle, differentiated waste collection must be followed. Consult local authorities for more information on the proper disposal channels. It is mandatory to separately collect the evaluation board and make sure it is delivered to the appropriate waste management and recycling centers.

As of 15 August 2018, in all countries belonging to the European Union, the evaluation board is subject to the WEEE Directive 2012/19/EU requirements and therefore it is forbidden to dispose of the evaluation board as undifferentiated waste or with other domestic waste. Consult local authorities for more information on the proper recycling centers.

Disposing of the evaluation board incorrectly may cause damage to the environment and may be subject to fines based on the rules of specific countries.



DB3954 Rev 1 5/7

Revision history EVL80WLED-STCH03

4 Revision history

Table 1. Document revision history

Date	Revision	Changes
05-Aug-2019	1	Initial release

IMPORTANT NOTICE - PLEASE READ CAREFULLY

STMicroelectronics NV and its subsidiaries ("ST") reserve the right to make changes, corrections, enhancements, modifications, and improvements to ST products and/or to this document at any time without notice. Purchasers should obtain the latest relevant information on ST products before placing orders. ST products are sold pursuant to ST's terms and conditions of sale in place at the time of order acknowledgement.

Purchasers are solely responsible for the choice, selection, and use of ST products and ST assumes no liability for application assistance or the design of Purchasers' products.

No license, express or implied, to any intellectual property right is granted by ST herein.

Resale of ST products with provisions different from the information set forth herein shall void any warranty granted by ST for such product.

ST and the ST logo are trademarks of ST. All other product or service names are the property of their respective owners.

Information in this document supersedes and replaces information previously supplied in any prior versions of this document.

© 2019 STMicroelectronics - All rights reserved



DB3954 Rev 1 7/7