REVISION A

RECOMMENDED PCB LAYOUT FOR ADM6-XXX-XX.X-XXX-X-X-X

6/5/2019 ECN-358211

DESIGNED & DIMENSIONED IN MILLIMETERS[INCHES]

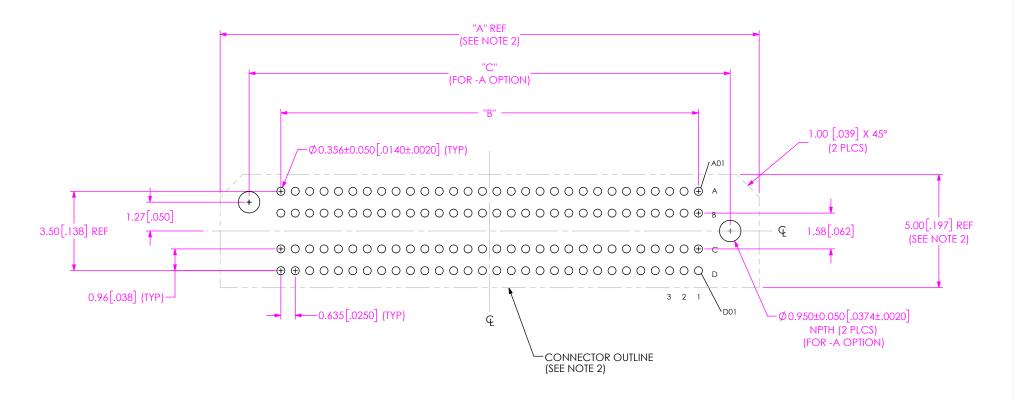


FIG 1 ADM6-30-XX.X-XXX-4-X-A FOOTPRINT SHOWN

TABLE 1			
No OF POS PER ROW	"A"	"B"	"C"
-10	11.07 [0.436]	5.715 [0.2250]	8.52 [0.335]
-20	17.42 [0.686]	12.065 [0.4750]	14.87 [0.585]
-30	23.77 [0.936]	18.415 [0.7250]	21.22 [0.835]
-40	30.12 [1.186]	24.765 [0.9750]	27.57 [1.085]
-50	36.47 [1.436]	31.115 [1.2250]	33.92 [1.335]
-60	42.82 [1.686]	37.465 [1.4750]	40.27 [1.585]
**-70	49.17 [1.936]	43.815 [1.7250]	46.62 [1.835]
**-80	55.52 [2.186]	50.165 [1.9750]	52.97 [2.085]
**-90	61.87 [2.436]	56.515 [2.2250]	59.32 [2.335]
**-100	68.22 [2.686]	62.865 [2.4750]	65.67 [2.585]

^{** =} NOT ENGINEERING APPROVED

NOTES:

- 1. ALL DIMENSIONS ARE SYMMETRIC ABOUT THE CENTERLINE.
- 2. CONNECTOR ENVELOPE DIMENSIONS. OTHER COMPONENTS PLACED ON PCB SHALL AVOID THIS ZONE.

PROPRIETARY NOTIE

THIS DOCUMENT CONTRINKS CONFERENTIA, MID PROPRIETARY INFORMATION AND ALL DESIGN. MANUFACTURING, REPRODUCTION, LUE PATENT RIGHTS AND SALES RIGHTS ARE DEPRESSLY RESERVED BY SAMTEC, INC. THIS DOCUMENT SHALL NOT BE ECOLOGIS, IN NHOLD OF PART, TO ARY UNAUTHORIZED PERSON GE ENTITY NOR REPRODUCED. TRANSFERRED OR IN CORPORATE IN ANY OTHER PROJECT IN ANY MANNER WITHOUT THE EXPRESS WRITTER CONSINERY OF SAMTEC. INC.



NOTE: STENCIL TO BE .102[.0040] THICK.

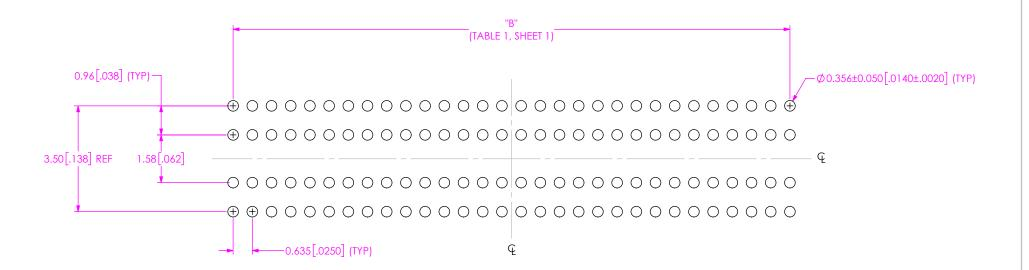


FIG 2 ADM6-30-XX.X-XXX-4-X-A STENCIL SHOWN

MANUFACTURING, REPRODUCTION, USE, PATENT RIGHTS AND SALES RIGHTS ARE EXPRESSLY RESERVED BY SAMTEC, INC. THIS DOCUMENT SHALL NOT BE DISCLOSED. IN WHOLE REPRODUCED, TRANSFERRED OR INCORPORATED IN ANY OTHER PROJECT IN ANY MANNER WITHOUT THE EXPRESS WRITTEN CONSENT OF SAMTEC, INC



RECOMMENDED PCB LAYOUT FOR ADM6-XXX-XX.X-XXX-X-X-X

DESIGNED & DIMENSIONED IN MILLIMETERS[INCHES]

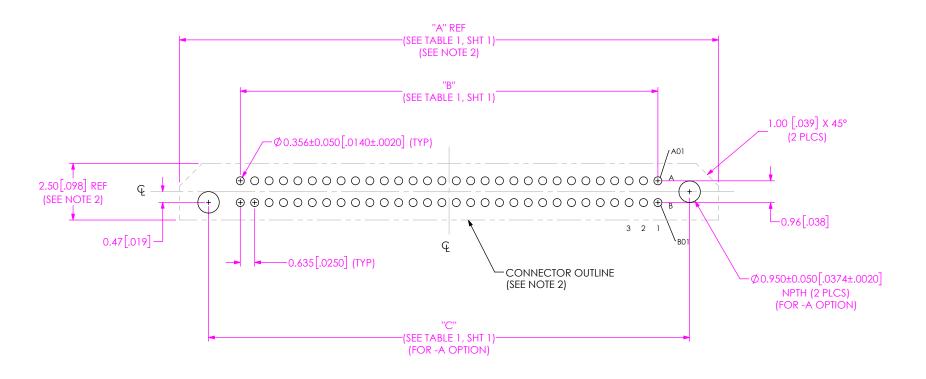


FIG 3 ADM6-30-XX.X-XXX-2-X-A FOOTPRINT SHOWN