

# **ON Semiconductor®**

# STR-ACF-12V100WPSU-GEVB Users Guide



### STR-ACF-12V100WPSU-GEVB

## Contents

INTRODUCTION	
Features	_
Applications	
USER GUIDE	
Hardware Setup – connection	4
User Interface	

## Introduction

STR-ACF-12V100WPSU-GEVB provides an easy to use evaluation board within Strata development environment for the NCP1568 100W output AC to DC conversion. Through Strata, the developer can access datasheets, BOMs, schematics, and other collateral they may need. This document will provide instructions on how to use the evaluation board.

## Features

- Input voltage range; 90Vac 264Vac
- Output voltage; 12V
- Output current; 0A 8.5A
- Input / Output isolation; 3kV
- PFC; Yes
- Board size; 166mm x 103mm x 33mm

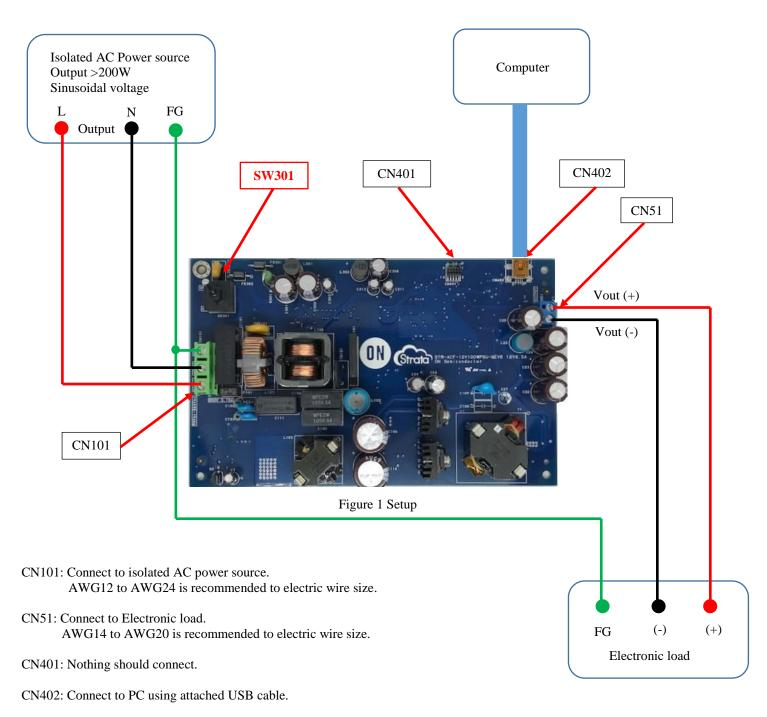
## **Applications**

- Industrial use
- General-purpose power supply

# **User Guide**

## Hardware Setup - connection

The setup for operation with Strata telemetry system. The hardware required an AC power source, an Electric load, a Computer for using STR-ACF-12V100WPSU-GEVB. The electric wire size recommended for connection is shown below.



SW301: This is the Power Switch for the telemetry system. This switch should certainly be turned ON. If this SW301 is OFF, the contents of numerical values displayed on the screen and graphs are not guaranteed.

## **User Interface**

1. Connect, as shown in Figure 1 setup and login to the Strata web site.

DN Semiconductor®		
	Strata	
	Piseram/Email V	
	Forget Passeord	

Figure 2 Login screen

2. The application will automatically detect the device that is plugged in and will bring up the UI for the RDK that is plugged in.

		ON Semiconductor: Strata Developer S	tudio	
Strato 📰 Platform Selection 🚈 Platform Contrast	Platform Content			6
		First Last	ata	
		ZAT LA CONCEPT		
		D Evaluation Board with Buck, Boost, PWM and Linear Solutions STR-4LED-Sol_EVAL-EVK or solution LID restanton band pendeng high-power back, boost, and RBB solutions.		
		Multi-function Logic Gate with GUI Control STR-LOGIC-GATES-EVK Individual 7-in Logic games with simple OGI input and output wides control indication.	Constant	
		DOMA LDO with Fixed Output Voltage from 0.6V to 4V STR-RCP110-EVX STR-RCP110-EVX	Const See	
	3	00mA LDO with Fixed Output Voltage		

Figure 3

3. Switch SW301 should certainly be turned ON. As for operation of Strata, switch SW301 is not guaranteed in OFF.

#### STR-ACF-12V100WPSU-GEVB

## 4. A basic initial screen appears.

• • •		ON Semiconductor: Strata Developer Studio	
Strolo	🚎 Platform Controls 📄 Platform Content		E
		Active Clamp Flyback Power Supply Unit	?
INPUT VOLTAGE	INPUT (ACTIVE) POWER	APPARENT POWER LINE FREQUENCY 100 Efficient - 5% - 100 - 10	icy
- Arns	- VAR		
OUTPUT VOLTAGE	OUTPUT CURRENT	OUTPUT POWER EFFICIENCY 25-	20 3.8 4.0 Isçidiv
		Show Graphs: Vin Vina in Inut Pin Paul	
- VCSH INPUT CURRENT - ACSH OUTPUT VOLTAGE	- W REACTIVE POWER - 738 OUTPUT CURRENT	APPARENT FOWER      Line FREQUENCY      100      Efficient        - %      -	ncy 20 34 4

Figure 4

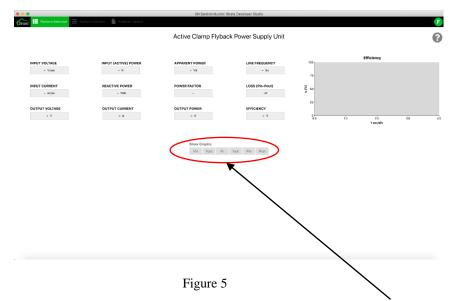
This screen displays a following measurement result and calculation result by the Strata telemetering system. The displays are numerical value and graphs. It seems to be Figure 4 just after starting this software. As for efficiency, both a graph and a numerical are displayed in this case.

The items displayed as graphs and numerical value.

Input voltage (Vrms), Output voltage (V), Input current (Arms), Output current (A), Input Active power (W), Output power (V), Efficiency (%)

The items displayed as numerical value only.

- Input voltage (Vrms), Output voltage (V), Input current (Arms), Output current (A), Input Active power (W), Output power (V), Efficiency (%)
  And, Apparent power (VA), Reactive power (VAR), Power factor, Line frequency, Loss (Pin-Pout, W)
- 5. The round button with a question mark in the top right corner is the Help button.
- 6. Display graphs.

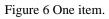


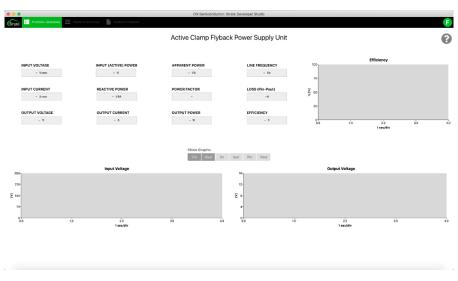
The item which can show graphs is shown in the button above round in Red. By left-clicking an item, you can see it in a graph. You can see one item of graph at the minimum. And it is six items at the maximum.

#### STR-ACF-12V100WPSU-GEVB

I

		ON Semiconductor	: Strata Developer Studio					
roto 🗎 Platform Selection 🚍	Pattern Controls 👔 Plattern Conset							F
		Active Clamp Flyba	ack Power Supply Unit					6
INPUT VOLTAGE	INPUT (ACTIVE) POWER	APPARENT POWER	LINE FREQUENCY	100-		Efficiency		
- Vrns	- 11	- VA	- 82					
				76-				
INPUT CURRENT	REACTIVE POWER	POWER FACTOR	LOSS (Pin-Pout)	2 60-				
- Arma	- VAR		-14					
OUTPUT VOLTAGE	OUTPUT CURRENT	OUTPUT POWER	EFFICIENCY	25-				
- v	- A	- 8	- 1	0.0	1.0	2.0 1 sec/div	3.0	4.0
			lout Pin Pout					
2801		Inpi	it Voltage					
210-								
E 140								
70-								
0.0	10		2.0 1 sec/div		3.0			4.0





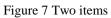




Figure 8 Six items

### 7. Notes (be sure to read)

- If it displays measured value on the screen using the telemetry, be sure to turn ON SW301.
- Connect with Computer using the USB cable attached.
- If output current is smaller than 100 mA, the telemetry does not work. They are not correct if numerical values or graphs are shown in load current smaller than Iout=100 mA. And those results are not guaranteed.
- If the input AC main is turned OFF or SW301 is turned OFF during working telemetry, values may still be displayed on the screen. In this case, these values are not correct and are not guaranteed.
- Values measured by this telemetry is reference. If high accuracy is required of measurement, please use specialized measuring instruments. In that case, SW301 should be OFF and the USB cable removed.

ON Semiconductor and the ON Semiconductor logo are trademarks of Semiconductor Components Industries, LLC dba ON Semiconductor or its subsidiaries in the United States and/or other countries. ON Semiconductor owns the rights to a number of patents, trademarks, copyrights, trade secrets, and other intellectual property. A listing of ON Semiconductor's product/patent coverage may be accessed at www.onsemi.com/site/pdf/Patent-Marking.pdf. ON Semiconductor is an Equal Opportunity/Affirmative Action Employer. This literature is subject to all applicable copyright laws and is not for resale in any manner.

The evaluation board/kit (research and development board/kit) (hereinafter the "board") is not a finished product and is as such not available for sale to consumers. The board is only intended for research, development, demonstration and evaluation purposes and should as such only be used in laboratory/development areas by persons with an engineering/technical training and familiar with the risks associated with handling electrical/mechanical components, systems and subsystems. This person assumes full responsibility/liability for proper and safe handling. Any other use, resale or redistribution for any other purpose is strictly prohibited.

The board is delivered "AS IS" and without warranty of any kind including, but not limited to, that the board is production-worthy, that the functions contained in the board will meet your requirements, or that the operation of the board will be uninterrupted or error free. ON Semiconductor expressly disclaims all warranties, express, implied or otherwise, including without limitation, warranties of fitness for a particular purpose and non-infringement of intellectual property rights.

ON Semiconductor reserves the right to make changes without further notice to any board.

You are responsible for determining whether the board will be suitable for your intended use or application or will achieve your intended results. Prior to using or distributing any systems that have been evaluated, designed or tested using the board, you agree to test and validate your design to confirm the functionality for your application. Any technical, applications or design information or advice, quality characterization, reliability data or other services provided by ON Semiconductor shall not constitute any representation or warranty by ON Semiconductor, and no additional obligations or liabilities shall arise from ON Semiconductor having provided such information or services.

The boards are not designed, intended, or authorized for use in life support systems, or any FDA Class 3 medical devices or medical devices with a similar or equivalent classification in a foreign jurisdiction, or any devices intended for implantation in the human body. Should you purchase or use the board for any such unintended or unauthorized application, you shall indemnify and hold ON Semiconductor and its officers, employees, subsidiaries, affiliates, and distributors harmless against all claims, costs, damages, and expenses, and reasonable attorney fees arising out of, directly or indirectly, any claim of personal injury or death associated with such unintended or unauthorized use, even if such claim alleges that ON Semiconductor was negligent regarding the design or manufacture of the board.

This evaluation board/kit does not fall within the scope of the European Union directives regarding electromagnetic compatibility, restricted substances (RoHS), recycling (WEEE), FCC, CE or UL, and may not meet the technical requirements of these or other related directives.

FCC WARNING – This evaluation board/kit is intended for use for engineering development, demonstration, or evaluation purposes only and is not considered by ON Semiconductor to be a finished end product fit for general consumer use. It may generate, use, or radiate radio frequency energy and has not been tested for compliance with the limits of computing devices pursuant to part 15 of FCC rules, which are designed to provide reasonable protection against radio frequency interference. Operation of this equipment may cause interference with radio communications, in which case the user shall be responsible, at its expense, to take whatever measures may be required to correct this interference.

ON Semiconductor does not convey any license under its patent rights nor the rights of others.

LIMITATIONS OF LIABILITY: ON Semiconductor shall not be liable for any special, consequential, incidental, indirect or punitive damages, including, but not limited to the costs of requalification, delay, loss of profits or goodwill, arising out of or in connection with the board, even if ON Semiconductor is advised of the possibility of such damages. In no event shall ON Semiconductor's aggregate liability from any obligation arising out of or in connection with the board, under any theory of liability, exceed the purchase price paid for the board, if any.

#### PUBLICATION ORDERING INFORMATION

#### LITERATURE FULLFILLMENT:

Literature Distribution Center for ON Semiconductor 19521 E. 32nd Pkwy, Aurora, Colorado 80011 USA

Phone: 303-675-2175 or 800-344-3860 Toll Free USA/Canada Fax: 303-675-2176 or 800-344-3867 Toll Free USA/Canada Email: orderlit@onsemi.com N. American Technical Support: 800–282–9855 Toll Free USA/Canada

Europe, Middle East and Africa Technical Support: Phone: 421 33 790 2910 ON Semiconductor Website: https://www.onsemi.com/

Order Literature: https://www.onsemi.com/orderlit

For additional information, please contact your local Sales Representative