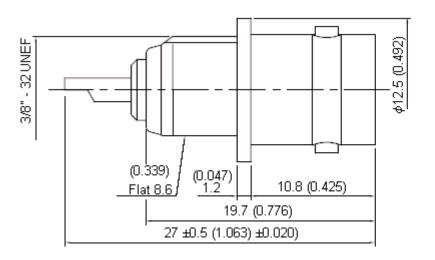
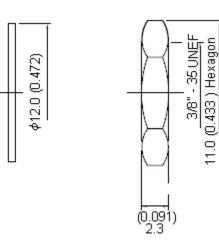


PART NO.

13-25 TGN 75R

		REVISIONS						
ECN#	ECN # REV DESCRIPTION				CHECKD	DATE	APPRVD	DATE
-	- A RELEASED		Shiv	05/9/07	Suresh	05/9/07	G. C	20/9/07



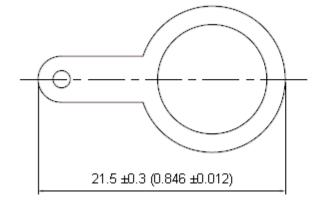


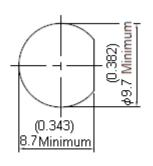
Specifications:

Bodies : Brass per JIS-C3604. Centre Contact : Brass per JIS-C3604.

Insulation : Teflon per ASTM D1457 and ASTM D1710.

Part to be clean and free of burrs.





Mounting Hole

Dimensions: Millimetres (Inches)

This data sheet and its contents (the "Information") belong to the Premier Farnell Group (the "Group") or are licensed to it. No licence is granted for the use of it other than for information purposes in connection with the producted with its detailets. No licence of any intellectual property rights is granted. The Information is subject to change without notice and replaces all data sheets previously supplied. The Information supplied is believed to be accurate but the Group assumes no responsibility for its accuracy or completeness, any error in or omission from it or for any use made of it. Users of this data sheet should check for themselves the Information and the suitability of the products for their purpose and not make any assumptions based on information included or omitted. Liability for loss or damage resulting from any reliance on the Information or use of it (including liability resulting from negligence or where the Group was aware of the possibility of such loss or damage arising) is excluded. This will not operate to limit or restrict the Group's liability for death or personal injury resulting from its negligence. SPC MULTICOMP is the registered trademark of the Group. © Premier Farnell pic 2007

UNLESS OTHERWISE SPECIFIED,

TOLERANCES:

DIMENSIONS ARE FOR REFERENCE PURPOSES ONLY.

DRAWN BY:	DATE:			
Shivakumar.B	05/09/07			
CHECKED BY:	DATE:			
Suresh	05/09/07			
APPROVED BY:	DATE:			
G.Cook	20/09/07			

DRAWING TITLE:				
SIZE	DWG NO.			
Α				

13-25 TGN 75R M10000583

ELECTRONIC FILE REV 1169736_DWG

SCALE: NTS U.O.M.: mm (Inches) SHEET: 1 OF 2

Α



PART NO.

13-25 TGN 75R

REVISIONS								
ECN #	REV	DESCRIPTION	DRAWN	DATE	CHECKD	DATE	APPRVD	DATE
-	A RELEASED		Shiv	05/9/07	Suresh	05/9/07	G. C	20/9/07

Specification Table

Number	Description	Material	Finish	Part Number		
1	Washer	er e				
2 Nut Brass		Brass	Nickel 100µ" Minimum			
3	Grounding Tab					
4	Insulation	Teflon	None	13-25 TGN 75R		
5	Centre Contact	Brass	Gold			
6	6 Body		Nickel 100µ" Minimum			
7	Insulation	Teflon	None			

http://www.farnell.com

http://www.newark.com

http://www.cpc.co.uk

This data sheet and its contents (the "Information") belong to the Premier Farnell Group (the "Group") or are licensed to it. No licence is granted for the use of it other than for information purposes in connection with the products to which it relates. No licence of any intellectual property rights is granted. The Information is subject to change without notice and replaces all data sheets previously supplied. The Information supplied is believed to be accurate but the Group assumes no responsibility for its accuracy or completeness, any error in or omission from it or for any use made of it. Users of this data sheet should check for themselves the Information and the suitability of the products for their purpose and not make any assumptions based on information included or data sneet should check for themselves the information and the Sultability of the prod-ucts for their purpose and not make any assumptions based on information included or omitted. Liability for loss or damage resulting from any reliance on the Information or use of it (including liability resulting from negligence or where the Group was aware of the possibility of such loss or damage arising) is excluded. This will not operate to limit or restrict the Group's liability for death or personal injury resulting from its negligence. SPC MULTICOMP is the registered trademark of the Group. © Premier Famell pic 2007.

TOLERANCES:
UNLESS OTHERWISE SPECIFIED, DIMENSIONS ARE FOR REFERENCE PURPOSES ONLY.

DRAWN BY:	DATE:				
Shivakumar.B	05/09/07				
CHECKED BY:	DATE:				
Suresh	05/09/07				
APPROVED BY:	DATE:				
G.Cook	20/09/07				

DRAW	ING TITLE:		13-25 TO	GN 75	δR			
SIZE DWG NO.		ľ	V10000583	ELECTRONIC FILE 1169736_DWG			REV A	
SCALE: NTS			U.O.M.: mm (Inches)		SHEET:	2	OF	- 2