

### Common mode filters Automotive power line (for power train/safety) **ACM-V** series









## **ACM12V** type













#### **FEATURES**

- O Exclusive square type closed magnetic core designed as an exclusive core is used, so it can be small while maintaining the same features
- Low profile design makes it optimal for surface mounting.
- O Excellent impedance characteristics, making it great for suppressing common mode noise.
- OMaximum 8A can be used in 125°C environments.
- Ocovers a wide operating temperature range from -40 to +125°C.
- Operating temperature range: -40 to +125°C (Does not include self-heating.)
- Ocompliant with AEC-Q200

#### APPLICATION

O Measures against common mode noise in power lines for various DC power lines, multimedia devices, and various electronic devices, including automotive power trains and safety applications.

#### **■ PART NUMBER CONSTRUCTION**



#### CHARACTERISTICS SPECIFICATION TABLE

Common mode impedance		DC resistance	Rated current	Rated voltage	Insulation resistance	Part No.
[at 100MHz]						
( $\Omega$ )min.	( $\Omega$ )typ.	(m $\Omega$ )max.	(A)max.	(V)max.	(M $\Omega$ )min.	
500	700	6	8	80	10	ACM12V-701-2PL-TL00
1200	1700	12	4.8	80	10	ACM12V-172-2PL-TL00

#### Measurement equipment

Measurement item	Product No.	Manufacturer
Common mode impedance	4991A	Keysight Technologies
DC resistance	4338A	Keysight Technologies
Insulation resistance	4339A	Keysight Technologies

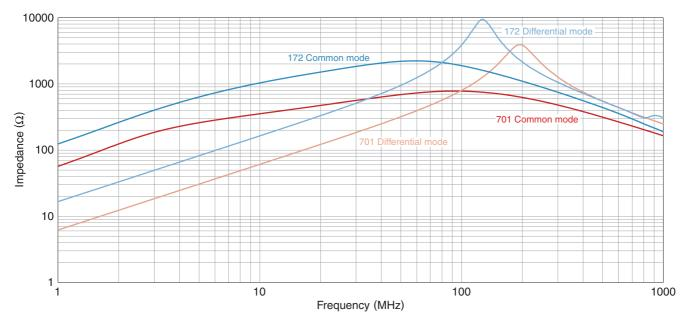
<sup>\*</sup> Equivalent measurement equipment may be used.





# **ACM12V** type

#### ■IMPEDANCE VS. FREQUENCY CHARACTERISTICS



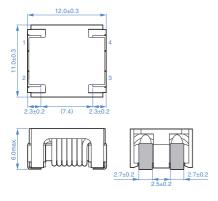
#### Measurement equipment

Product No.	Manufacturer
4991A	Keysight Technologies

<sup>\*</sup> Equivalent measurement equipment may be used.

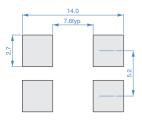
## **ACM12V** type

#### **SHAPE & DIMENSIONS**



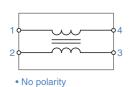
Dimensions in mm

#### ■ RECOMMENDED LAND PATTERN

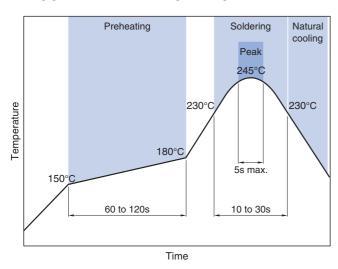


Dimensions in mm

#### **CIRCUIT DIAGRAM**

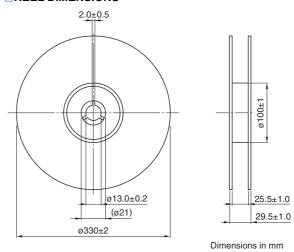


#### ■ RECOMMENDED REFLOW PROFILE

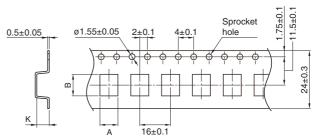


#### **■PACKAGING STYLE**

#### □REEL DIMENSIONS

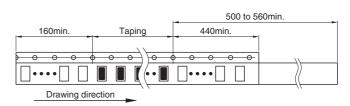


#### **TAPE DIMENSIONS**



Dimensions in mm

Type	Α	В	K
ACM12V	(13.2)	(13.5)	(6.4)



Dimensions in mm

#### **□PACKAGE QUANTITY**

Package quantity	500 pcs/reel

#### ■TEMPERATURE RANGE, INDIVIDUAL WEIGHT

	•	
Operating	Storage	Individual
temperature range*	temperature range**	weight
-40 to ±125 °C	-40 to ±125 °C	23 a

<sup>\*</sup> The operating temperature range of this product does not include self-heating. The product can be used up to 150°C including self-heating. When using the product in an environment at 125°C, use the product within the current range shown in the table on page 1/4 of this catalog.

<sup>\*\*</sup> The storage temperature range is for after the assembly.

## REMINDERS FOR USING THESE PRODUCTS

Before using these products, be sure to request the delivery specifications.

### SAFETY REMINDERS

Please pay sufficient attention to the warnings for safe designing when using this products.

## REMINDERS ○ The storage period is within 12 months. Be sure to follow the storage conditions (temperature: 5 to 40°C, humidity: 10 to 75% RH or less). If the storage period elapses, the soldering of the terminal electrodes may deteriorate. On not use or store in locations where there are conditions such as gas corrosion (salt, acid, alkali, etc.). OBefore soldering, be sure to preheat components. The preheating temperature should be set so that the temperature difference between the solder temperature and chip temperature does not exceed 150°C. Soldering corrections after mounting should be within the range of the conditions determined in the specifications. If overheated, a short circuit, performance deterioration, or lifespan shortening may occur. When embedding a printed circuit board where a chip is mounted to a set, be sure that residual stress is not given to the chip due to the overall distortion of the printed circuit board and partial distortion such as at screw tightening portions. Oself heating (temperature increase) occurs when the power is turned ON, so the tolerance should be sufficient for the set thermal design. Carefully lay out the coil for the circuit board design of the non-magnetic shield type. A malfunction may occur due to magnetic interference. Use a wrist band to discharge static electricity in your body through the grounding wire. Do not expose the products to magnets or magnetic fields. O Do not use for a purpose outside of the contents regulated in the delivery specifications. The products described in this catalog are intended to be installed in automobiles or automotive electronic equipment (AV equipment,

The products described in this catalog are intended to be installed in automobiles or automotive electronic equipment (AV equipment, telecommunications equipment, home appliances, amusement equipment, computer equipment, personal equipment, office equipment, measurement equipment, industrial robots) and to be used in automobiles (including the case where the said automotive product is mounted in a vehicle) or standard applications as general electronic equipment in automotive applications or standard applications as general electronic equipment in automotive applications, while the said automotive or general electronic equipment including the said product is intended to be used in the usual operation and usage methods, respectively. Other than automotive or automotive products are not designed or warranted to meet the requirements of the applications listed below, whose performance and/or quality requires a more stringent level of safety or reliability, or whose failure, malfunction or defect could cause serious damage to society, person or property.

Please understand that we are not responsible for any damage or liability caused by use of the products in any of the applications below or for any other use exceeding the range or conditions set forth in this specification sheet.

If you intend to use the products in the applications listed below or if you have special requirements exceeding the range or conditions set forth in this specification, please contact us.

- (1) Aerospace/aviation equipment
- (2) Transportation equipment (electric trains, ships, etc.)
- (3) Medical equipment
- (4) Power-generation control equipment
- (5) Atomic energy-related equipment
- (6) Seabed equipment
- (7) Transportation control equipment

- (8) Public information-processing equipment
- (9) Military equipment
- (10) Electric heating apparatus, burning equipment
- (11) Disaster prevention/crime prevention equipment
- (12) Safety equipment
- (13) Other applications that are not considered general-purpose applications

When designing your equipment even for general-purpose applications, you are kindly requested to take into consideration securing protection circuit/device or providing backup circuits in your equipment.