## Female Disconnect Terminal

**Specifications:** 

Max. Electric Current

Max. Electrical Rating

Terminals Surface Treatment

**Terminal Surface Treatment** 

Insulation Material

Insulation Colour

**Terminal Material** 

Wire Range

Nema Tab

Thickness

AWG

AMP

: Nylon

: Yellow

: Brass

: Tin Plated

: Tin Plated

: 0.45mm

10

24

: 12AWG to 10AWG (4 to 6mm<sup>2</sup>)

: 0.032" × 0.250" (0.8mm × 6.35mm)

12

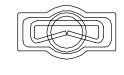
20

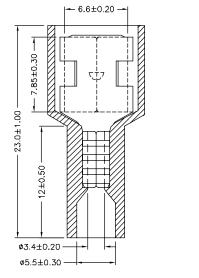
: 105°C, 600 Volts Max.

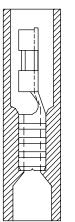
# multicomp PRO



#### Diagram







### Part Number Table

	Description	Part Number
nsions : Millimetres	Terminal Female Disconnect, 12AWG to 10AWG, Yellow	MC29394

Important Notice : This data sheet and its contents (the "Information") belong to the members of the AVNET group of companies (the "Group") or are licensed to it. No licence is granted for the use of it other than for information purposes in connection with the products to which it relates. No licence of any intellectual property rights is granted. The Information is subject to change without notice and replaces all data sheets previously supplied. The Information supplied is believed to be accurate but the Group assumes no responsibility for its accuracy or completeness, any error in or omission from it or for any use made of it. Users of this data sheet should check for themselves the Information or use of it (including liability resulting from negligence or where the Group was aware of the possibility of such loss or damage arising) is excluded. This will not operate to limit or restrict the Group's liability for death or personal injury resulting from its negligence. Multicomp Pro is the registered trademark of Premier Farnell Limited 2019.

Newark.com/multicomp-pro Farnell.com/multicomp-pro Element14.com/multicomp-pro

Dimen



## RoHS Compliant

Page <1>