STEVAL-VP22201B



Data brief

5 V - 360 mA buck converter based on VIPer222XSTR





Product summary		
5 V/360 mA buck converter based on VIPer222	STEVAL- VP22201B	
high performance, high voltage converter with embedded Power MOSFET and PWM control	VIPer222	
Applications	Buck and Buck- Boost Converters	
	Non-Isolated Auxiliary Power Supply up to 20W	

Features

- Universal input mains range: 85–265 V_{AC}
- Frequency: 50-60Hz
- Output voltage: 5 V
- Output current: 360 mA
- Very compact size
- Stand-by mains consumption: < 18mW at 230 V_{AC}
- Tight line and load regulation over the entire input and output range
- Meets IEC55022 Class B conducted EMI even with reduced EMI filter, thanks to the frequency jittering feature
- RoHS compliant

Description

The STEVAL-VP22201B evaluation board implements a 5 V - 1.8 W buck converter developed for general purpose applications operating from 85 to 265 $V_{AC}.$

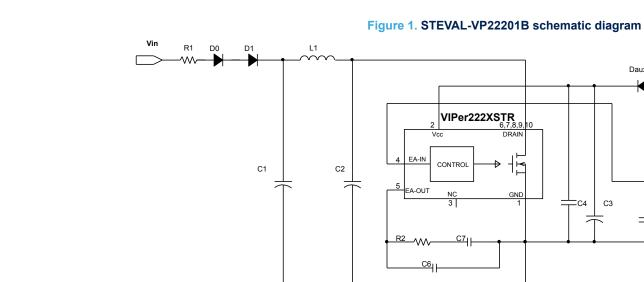
The reference design is built around the VIPer222XSTR offline high-voltage converter from the VIPerPlus family, with 730 V Power MOSFET and PWM current-mode control.

The main characteristics of the evaluation board are its small size and minimal BOM, low stand-by consumption and tight line and load regulation over the entire input and output range. Extremely low consumption under no-load condition is ensured thanks to burst mode operation that reduces the average switching frequency and minimizes all frequency related losses.

VIPer222XSTR operates at 30 kHz fixed frequency with frequency jittering to enable compliance with standards regarding electromagnetic disturbance.

Schematic diagrams

GROUND



Daux

C3

卞

D5

Ť

Š ^{R4a}

R4b

C5

L2

C8

C9

+

D4

VOUT

GROUND

₹ _{Rbl}

╧

1



2 Standby consumption and efficiency

Table 1. STEVAL-VP22201B standby consumption

V _{IN} [V _{AC}]	No load	
	V _{OUT} [V]	P _{IN} [mW]
115	5.70	11.97
230	5.89	16.47

3 Noise measurements

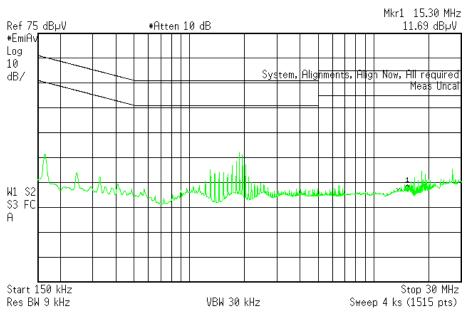
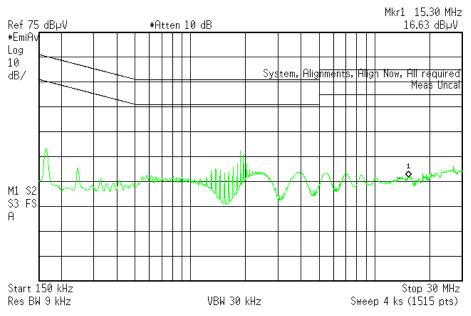


Figure 2. STEVAL-VP22201B CE average measurement at 115 V_{AC} full load





Revision history

Table 2. Document revision history

Date	Version	Changes
18-Feb-2020	1	Initial release.
05-Jun-2020	2	Updated description.

IMPORTANT NOTICE - PLEASE READ CAREFULLY

STMicroelectronics NV and its subsidiaries ("ST") reserve the right to make changes, corrections, enhancements, modifications, and improvements to ST products and/or to this document at any time without notice. Purchasers should obtain the latest relevant information on ST products before placing orders. ST products are sold pursuant to ST's terms and conditions of sale in place at the time of order acknowledgement.

Purchasers are solely responsible for the choice, selection, and use of ST products and ST assumes no liability for application assistance or the design of Purchasers' products.

No license, express or implied, to any intellectual property right is granted by ST herein.

Resale of ST products with provisions different from the information set forth herein shall void any warranty granted by ST for such product.

ST and the ST logo are trademarks of ST. For additional information about ST trademarks, please refer to www.st.com/trademarks. All other product or service names are the property of their respective owners.

Information in this document supersedes and replaces information previously supplied in any prior versions of this document.

© 2020 STMicroelectronics – All rights reserved