

HPI

TE Internal #: 4-2390136-3

HPI, PCB Mount Header, Wire-to-Board, 3 Position, .049 in [1.25 mm] Centerline, Fully Shrouded, Tin, Surface Mount, Power &

Signal, Black

View on TE.com >



Connectors > PCB Connectors > PCB Headers & Receptacles





Connector System: Wire-to-Board

Number of Positions: 3

Number of Rows: 1

Centerline (Pitch): 1.25 mm [.049 in]

Termination Method to Printed Circuit Board: Surface Mount

Features

Product Type Features

Connector System Wire-to-Board Header Type Fully Shrouded Sealable No Connector & Contact Terminates To Printed Circuit Board PCB Connector Assembly Type PCB Mount Header Configuration Features 3 Number of Positions 3 Number of Rows 1 Electrical Characteristics Termination Resistance 20 mΩ	Product Type Features	
Sealable No Connector & Contact Terminates To Printed Circuit Board PCB Connector Assembly Type PCB Mount Header Configuration Features Number of Positions 3 Number of Rows 1 Electrical Characteristics	Connector System	Wire-to-Board
Connector & Contact Terminates To Printed Circuit Board PCB Connector Assembly Type PCB Mount Header Configuration Features Number of Positions 3 Number of Rows 1 Electrical Characteristics	Header Type	Fully Shrouded
PCB Connector Assembly Type Configuration Features Number of Positions Number of Rows 1 Electrical Characteristics	Sealable	No
Configuration Features Number of Positions 3 Number of Rows 1 Electrical Characteristics	Connector & Contact Terminates To	Printed Circuit Board
Number of Positions 3 Number of Rows 1 Electrical Characteristics	PCB Connector Assembly Type	PCB Mount Header
Number of Rows 1 Electrical Characteristics	Configuration Features	
Electrical Characteristics	Number of Positions	3
	Number of Rows	1
Termination Resistance $20 \text{ m}\Omega$	Electrical Characteristics	
	Termination Resistance	20 mΩ

Body Features

Insulation Resistance

Dielectric Withstanding Voltage (Max)

Primary Product Color Black	
-----------------------------	--

 $100~\mathrm{M}\Omega$

500 V



Contact Features	
Contact Layout	Staggered
PCB Contact Termination Area Plating Material Thickness	2 μm[80 μin]
Contact Underplating Material Thickness	1.27 – 2.7 μm[50 – 106 μin]
Contact Mating Area Plating Material Thickness	2 μm[80 μin]
PCB Contact Termination Area Plating Material Finish	Matte
Contact Mating Area Plating Material Finish	Matte
Contact Underplating Material	Nickel
PCB Contact Termination Area Plating Material	Tin
Contact Base Material	Brass
Contact Mating Area Plating Material	Tin
Contact Type	Pin
Contact Current Rating (Max)	1 A
ermination Features	
Termination Method to Printed Circuit Board	Surface Mount
Mechanical Attachment	
Mating Alignment Type	Polarization
Mating Retention	With
PCB Mount Retention Type	Solder Peg
Mating Retention Type	Latch
Connector Mounting Type	Board Mount
Mating Alignment	With
PCB Mount Alignment	Without
PCB Mount Retention	With
lousing Features	
Mating Entry Location	Side
Housing Material	LCP
Centerline (Pitch)	1.25 mm[.049 in]
Jsage Conditions	
Operating Temperature Range	-40 - 105 °C[-40 - 221 °F]
Operation/Application	
Assembly Process Feature	Pick and Place Cover



Circuit Application	Power & Signal
Industry Standards	
UL Flammability Rating	UL 94V-0
Packaging Features	
Packaging Quantity	1500

Carton, Reel

Product Compliance

Packaging Type

For compliance documentation, visit the product page on TE.com>

EU RoHS Directive 2011/65/EU	Compliant with Exemptions
EU ELV Directive 2000/53/EC	Not Yet Reviewed
China RoHS 2 Directive MIIT Order No 32, 2016	Restricted Materials Above Threshold
EU REACH Regulation (EC) No. 1907/2006	Current ECHA Candidate List: JAN 2022 (223) Candidate List Declared Against: JUL 2021 (219) SVHC > Threshold: Pb (4% in Component Part) Article Safe Usage Statements: Do not eat, drink or smoke when using this product. Wash thoroughly after handling. Recycle if possible and dispose of the article by following all applicable governmental regulations relevant to your geographic location.
Halogen Content	Low Halogen - Br, Cl, F, I < 900 ppm per homogenous material. Also BFR/CFR/PVC Free
Solder Process Capability	Not reviewed for solder process capability

Product Compliance Disclaimer

This information is provided based on reasonable inquiry of our suppliers and represents our current actual knowledge based on the information they provided. This information is subject to change. The part numbers that TE has identified as EU RoHS compliant have a maximum concentration of 0.1% by weight in homogenous materials for lead, hexavalent chromium, mercury, PBB, PBDE, DBP, BBP, DEHP, DIBP, and 0.01% for cadmium, or qualify for an exemption to these limits as defined in the Annexes of Directive 2011/65/EU (RoHS2). Finished electrical and electronic equipment products will be CE marked as required by Directive 2011/65/EU. Components may not be CE marked. Additionally, the part numbers that TE has identified as EU ELV compliant have a maximum concentration of 0.1% by weight in homogenous materials for lead, hexavalent chromium, and mercury, and 0.01% for cadmium, or qualify for an exemption to these limits as defined in the Annexes of Directive 2000/53/EC (ELV). Regarding the REACH Regulation, the information TE provides on SVHC in articles for this part number is based on the latest European Chemicals Agency (ECHA) 'Guidance on requirements for substances in articles' posted at this URL: https://echa.europa.eu/guidance-documents/guidance-on-reach

Compatible Parts






TE Part # 2-2390144-3 1.25P 3POS WTB CABLE HSG BL



Also in the Series | HPI



PCB Headers & Receptacles(362)

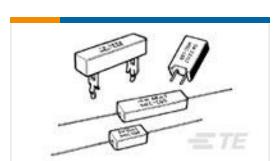


Wire-to-Board Connector Assemblies & Housings(139)



Wire-to-Board Connector Contacts(2)


Customers Also Bought




TE Part #2-1623795-3 SQP2 R047 5% WIRE



TE Part #1-1630019-4 HSC200 2K4 5%



TE Part #9-2176397-4 3502 7K5 1%



TE Part #1-1969694-4
PTL 1X4 PCB HEADER R/A HITEMP
KEY A LGR



TE Part #YDTS24T15-18PNV001 RECP ASSY



TE Part #YDTS24T21-35SNV001 RECP ASSY



TE Part #YACT24ME35PNV00100

JAM NUT RECEPTACLE



TE Part #YD369-B99-AP400000 369 9 WAY PANEL MNT REC, 90 PCB GOLD,PIN



TE Part #YD369-B99-NP400000
369 9 WAY PANEL MNT REC, 90 PCB
GOLD,PIN



TE Part #YD369-B99-NS400000 369 9 WAY PANEL MNT REC, 90 PCB GOLD,SKT



Documents

Product Drawings

1.25P 3POS WTB R/A BRD W LATCH TIN BL

English

CAD Files

3D PDF

3D

Customer View Model

ENG_CVM_CVM_4-2390136-3_1.2d_dxf.zip

English

Customer View Model

ENG_CVM_CVM_4-2390136-3_1.3d_igs.zip

English

Customer View Model

ENG_CVM_CVM_4-2390136-3_1.3d_stp.zip

English

By downloading the CAD file I accept and agree to the **Terms and Conditions** of use.

Product Specifications

English