# PXI Oscilloscope Bundles

Expandable PXI Bundles with Oscilloscope

# Use NI PXI Oscilloscope Bundles for

- Combining measurements from different instruments in one system
- Interactively exercising devices-under-test using no code InstrumentStudio PC software
- Automated device validation
- High-channel-count test applications



# **Popular Features**

## Scalability

Simplify benchtop configurations by Combining instruments without buying more boxes

### Performance

Sample at speeds up to 5 GS/s with up to 1.5 GHz of analog bandwidth

### Memory

Store multiple channel acquisitions on same device with up to 2 GB of on-board memory

# Do more in one box with NI PXI

The NI PXI Oscilloscope Bundles each include a PXIe Oscilloscope in a 5-slot PXI Express based measurement system that is controlled through your laptop's Thunderbolt<sup>™</sup> USB-C port.

Achieve high accuracy, high productivity, and higher speeds with the standard for automated test and automated measurement: NI PXI (PCI eXtensions for Instrumentation).



With the PXI Oscilloscope, acquire and analyze time- and frequency- domain analog signals. The PXI Oscilloscope Bundles feature up to 8 channels that can sample at speeds up to 5 GS/s with 1.5 GHz of analog bandwidth.

Bundle	What is Included			Key Specifications				
	Chassis	Module	Accessories	Channel	Bandwidth	Resolution	Speed	Memory
<b>PXIe-SCP5100</b> P/N: 867010-01	PXIe-1083 (5-slot Chassis)	PXIe-5105	<ul> <li>SMB Female to Mini- Alligator Clips (x2)</li> <li>Thunderbolt cable</li> <li>Power cable, US</li> </ul>	8	60 MHz	12 bits	60 MS/s	128 MB
<b>PXIe-SCP5101</b> P/N: 867011-01	PXIe-1083	PXIe-5110	<ul> <li>SP500X probe (x2)</li> <li>Thunderbolt cable Power cable, US</li> </ul>	2	100 MHz	8 bits	1 GS/s	512 MB
<b>PXIe-SCP5102</b> P/N: 867012-01	PXIe-1083	PXIe-5111	<ul> <li>SP500X probe (x2)</li> <li>Thunderbolt cable</li> <li>Power cable, US</li> </ul>	2	350 MHz	8 bits	3 GS/s	512 MB
<b>PXIe-SCP5103</b> P/N: 867013-01	PXIe-1083	PXIe-5113	<ul> <li>SP500X probe (x2)</li> <li>Thunderbolt cable</li> <li>Power cable, US</li> </ul>	2	500 MHz	8 bits	3 GS/s	512 MB
<b>PXIe-SCP5104</b> P/N: 867014-01	PXIe-1083	PXIe-5172*	<ul> <li>SMB Female to Mini- Alligator Clips (x2)</li> <li>Thunderbolt cable</li> <li>Power cable, US</li> </ul>	8	100 MHz	14 bits	250 MS/s	1.5 GB
<b>PXIe-SCP5105</b> P/N: 867015-01	PXIe-1083	PXIe-5162	<ul> <li>SP500X probe (x4)</li> <li>Thunderbolt cable</li> <li>Power cable, US</li> </ul>	4	1.5 GHz	10 bits	5 GS/s	2 GB

\*The PXIe 5172 also features a programmable Kintex-7 325T FPGA that can be used for custom acquisition, triggering, signal processing, and data streaming



# Upgrade and do more with your system!

Use the remaining 4 slots to build on top of your system and manage change. Add measurements, more channels, or new analysis routines without having to purchase a whole new instrument. Don't be limited by vendor-defined configurations; explore over 600 different PXI modules ranging from DC to mmWave.



#### Oscilloscopes

- Sample at speeds up to 12.5 GS/s
- 6 GHz of analog bandwidth
- Numerous triggering modes
- Up to 24-bit resolution

#### Start with PXIe-5160

#### **Digital Instruments**

Start with PXIe-6570

**Counters/Timer** 

- 32-channel module (up to 512 per chassis) 100 MHz vector rate, 39 ps
- displacement
- Digital voltage -2 V to 6 V,
- PPMU force voltage -2 V to 7 V

Up to eight 32-bit counter/timers

TTL/CMOS-compatible digital I/O

Up to 80 MHz measure frequency



#### **Digital Multimeters**

- Voltage measurements up to 1,000 VDC
- Current measurements up to 3 A
- Resistance measurements up to 5 G $\Omega$
- Isolated Digitizer mode Up to 1.8 MS/s

#### Start with PXIe-4080

#### Waveform Generators

- Up to two 16-bit channels per module
- 800 MS/s with 20, 40, and 80 MHz bandwidth
- Up to 34 channels to build parallel
- Max ±12 V and min ± 7.75 mV output ranges

#### Start with PXIe-5413

#### Source Measure Units (SMU)

- Up to 24 channels (408 per chassis)
- Up to 200 V and 3 A (10 A pulse)
- Current sensitivity down to 10 fA
- Max power per channel of 40W (500W pulse)

#### Start with PXIe-4139

#### **Reconfigurable IO (FPGA)**

- Variety of on-board FPGA options
- 12-bit to 18-bit analog input resolution
- Up to 16 analog channels and 126 bidirectional channels
- Up to 1 MS/s analog sample rate

#### Start with PXIe-7856

#### **Digital Waveform Instrument**

- Standard TTL/CMOS interface voltages and programmable voltage levels
- 32 bidirectional digital channels
- Advanced waveform sequencing and streaming features

#### Start with PXIe-6548

#### **Multifunction IO**

- Voltage measurements up to 10 MS/s/ch
- Analog I/O, Digital I/O, and Counters in a single device
- High speed simultaneous sampling up to 14MS/s/ch
- Up to 836 AI single ended channels in 4U of rack space

#### Start with PXIe-6363





#### **Power Supplies**

- module
- Hardware timing and triggering
- Output disconnect relays
- Four-wire remote sense

#### Start with PXI-4110



#### **Switches**

- Electromechanical, Reed, solid state. FET
  - Up to 150 V or 2 A
- Up to 544 cross points in a single PXI slot

Current sensitivity as low as 1 fA

Frequency up to 2 MHz

Max Voltage of +/- 40V


1- and 2-wire options

#### Start with PXIe-2527

Start with PXIe-4190

LCR Meter















WINATIONAL INSTRUME









# Choose how you like to work with flexible NI Software

## Interactive- skip programming and control your instruments with InstrumentStudio

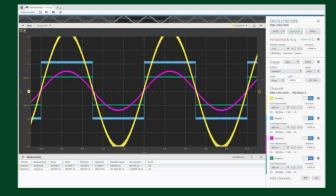
- Control all your instruments in a single, intuitive nocode application software.
- **Capture** screenshots, **export** data, and **share** projects with colleagues and between systems.
- Monitor and debug automated test systems

# Programming- Build an Automated Test System with LabVIEW

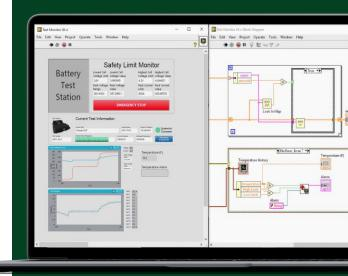
- Acquire, process and analyze data from NI hardware, 3<sup>rd</sup> party instruments, and many industrystandard protocols
- Create interactive UIs for test monitoring and control.
- Save data to .csv, .tdms, or any custom-defined binary file.
- Integrate code written in Python, C/C++, .NET, and MathWorks MATLAB® software.

## Why choose? Program or don't based on your task with a Test Workflow Bundle

- Create automated test sequences with TestStand
- **Perform** data acquisition and logging with FlexLogger<sup>™</sup> software
- Build web applications for test with G Web Development Software
- Interactively analyze your data with Diadem



With InstrumentStudio, view data from all your instruments unified on high-resolution monitors rather than small, integrated displays.



"The move to a COTS approach using PXI and LabVIEW was critical to this production-test success at Philips. The combination of best-in-class modular hardware along with industry-standard software was pivotal to the millions of dollars and hundreds of hours saved in production test engineering"

> -Neil Evans Senior Manager, Philips

