


Description: 1608 WiFi 6E Chip Antenna

PART NUMBER: ANT1608LL14R2460A

## **Features:**

- Size: 1.6x0.8x0.4 mm
- Omni-directional Radiation
- · Dual-band design
- Tape & reel automatic mounting
- Reflow process compatible
- RoHS compliant



# **Applications:**

- WiFi 6E device
- ISM band equipment

#### All dimensions are in mm / inches

In the effort to improve our products, we reserve the right to make changes judged to be necessary. CONFIDENTIAL AND PROPRIETARY INFORMATION

This document contains confidential and proprietary information of Pulse Electronics, Inc. (Pulse) and is protected by copyright, trade secret and other state and rederal laws. Its receipt or possession does not convey any rights to reproduce, disclose its contents, or to manufacture, use or sell anything it may describe. Reproduction, disclosure or use without specific written authorization of Pulse is strictly forbidden. For more information:



Description: 1608 WiFi 6E Chip Antenna

PART NUMBER: ANT1608LL14R2460A

### **ELECTRICAL SPECIFICATIONS**

**Working Frequency** 

Bandwidth

**Return Loss** 

**Polarization** 

**Azimuth Beamwidth** 

**Peak Gain** 

Impedance

**Operating Temperature** 

**Maximum Power** 

Termination

**Resistance to Soldering Heats** 

2.4GHz / 5.15 ~ 7.125GHz 84MHz / 2000MHz(Typ.) 7.0 dB Min Linear Omni-directional 3.65 / 3.69 dBi(Typ.) 50 Ω

- 40~105 °C

1 W

Ni / Sn (Environmentally-Friendly Leadless)

260°C , 10sec.

#### NOTE

1. The specification is defined on Pulse evaluation board

## **MECHANICAL DRAWING**

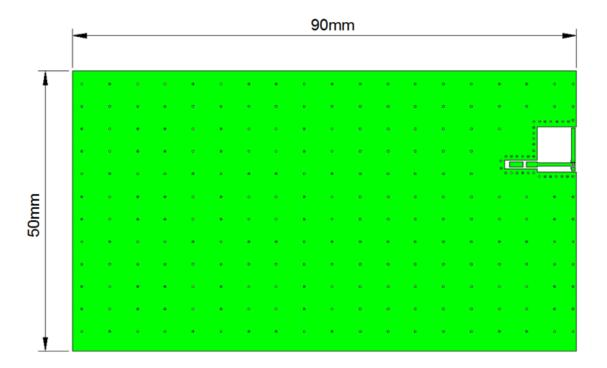
	Dimension					
L (mm)	1.60 ±0.15					
W (mm)	$0.80 \pm 0.15$					
T (mm)	$0.40 \pm 0.15$		Top View	1		Size View
A1(mm)	$0.70 \pm 0.15$			L	$\longrightarrow$	_
A2(mm)	$0.25 \pm 0.15$		$\uparrow$			
B1(mm)	$0.30 \pm 0.15$		w			
B2(mm)	$0.25 \pm 0.15$					
C1(mm)	$0.70 \pm 0.15$		$\downarrow$			
C2(mm)	$0.25 \pm 0.15$					$\stackrel{K}{\vdash}$
G1(mm)	$0.20 \pm 0.05$		Bottom Vi	ew ./ <sup>B</sup>		'
G2(mm)	$0.10 \pm 0.05$		<b>小</b>			<u></u>
						•
Terminal name	F	-unction	A1	_		<b></b> G2 C1
В	Feed	ing Point	$\downarrow$			<b>1</b> B1 ↓
A1,A2	Soldering Point for	r 2.4GHz	$\leftrightarrow$	$\leftrightarrow$	$\leftrightarrow$	
C1,C2	Soldering Point f	for 6GHz	A2 G1	B2	C2	



Description: 1608 WiFi 6E Chip Antenna

PART NUMBER: ANT1608LL14R2460A

# REFERENCE DESIGN OF EVALUATION BOARD



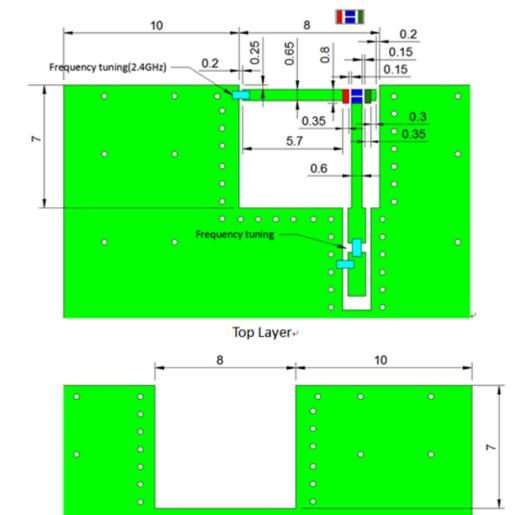
Outlook and dimension of evaluation board



Description: 1608 WiFi 6E Chip Antenna

PART NUMBER: ANT1608LL14R2460A

## REFERENCE DESIGN OF EVALUATION BOARD



Details of soldering Pad

Unit: mm

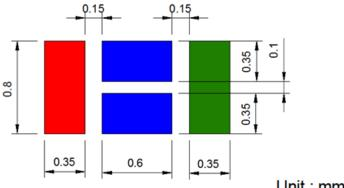
**Bottom Layer** 



Description: 1608 WiFi 6E Chip Antenna

PART NUMBER: ANT1608LL14R2460A

### REFERENCE DESIGN OF EVALUATION BOARD



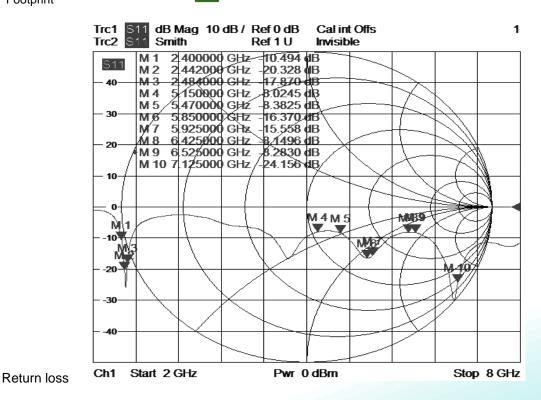
Unit: mm

: Footprint for 2.4GHz

: Footprint for Feeding

: Footprint for 6GHz

Footprint



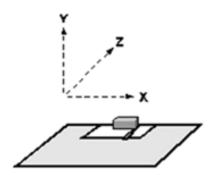
In the effort to improve our products, we reserve the right to make changes judged to be necessary. CONFIDENTIAL AND PROPRIETARY INFORMATION



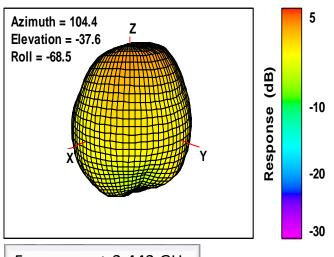
Description: 1608 WiFi 6E Chip Antenna

PART NUMBER: ANT1608LL14R2460A

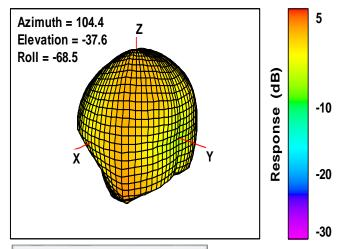
# **ELECTRICAL PERFORMANCES**



Evaluation board and XYZ direction



Frequency: 2.442 GHz Efficiency: 71.2 %



Frequency: 5.470 GHz Efficiency: 62.8 %

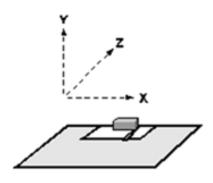
Radiation pattern



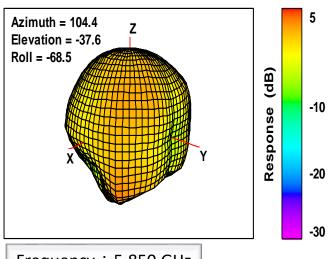
Description: 1608 WiFi 6E Chip Antenna

PART NUMBER: ANT1608LL14R2460A

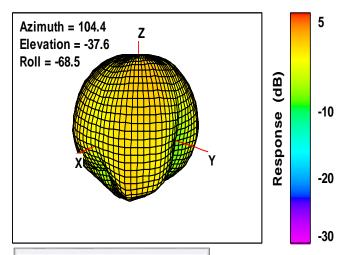
## **ELECTRICAL PERFORMANCES**



Evaluation board and XYZ direction



Frequency: 5.850 GHz Efficiency: 76.2 %



Frequency: 6.425 GHz Efficiency: 66.9 %


Radiation pattern



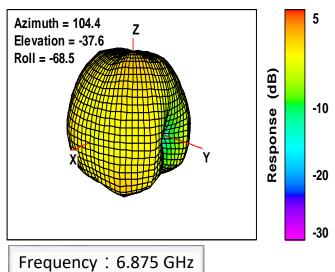
Description: 1608 WiFi 6E Chip Antenna

PART NUMBER: ANT1608LL14R2460A

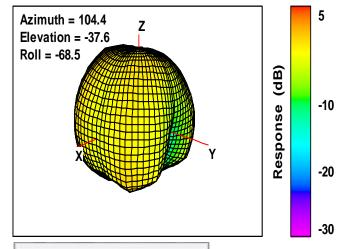
## **ELECTRICAL PERFORMANCES**



Evaluation board and XYZ direction



Frequency: 6.875 GHz Efficiency: 63.8 %



Frequency: 7.125 GHz Efficiency: 60.8 %

Radiation pattern



Description: 1608 WiFi 6E Chip Antenna

PART NUMBER: ANT1608LL14R2460A

REVISION HISTORY						
Revision	Date	Description				
Version 1	Apr. 28, 2021	- New issue				