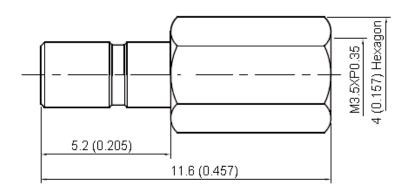
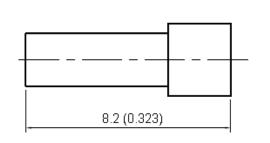


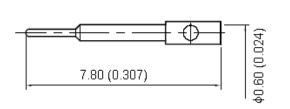
PART NO.

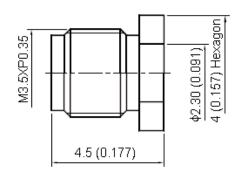
46-02V-1-TGG

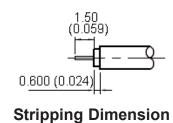
REVISIONS								
ECN #	REV	DESCRIPTION	DRAWN	DATE	CHECKD	DATE	APPRVD	DATE
-	Α	RELEASED	Sumana	31/1/08	Suresh	31/1/08	G. C	15/2/08











Dimensions: Millimetres (Inches)

This data sheet and its contents (the "Information") belong to the Premier Farnell Group (the "Group") or are licensed to it. No licence is granted for the use of it other than for information purposes in connection with the products to which it relates. No licence of any intellectual property rights is granted. The Information is subject to change without notice and replaces all data sheets previously supplied. The Information supplied is believed to be accurate but the Group assumes no responsibility for its accuracy or completeness, any error in or omission from it or for any use made of it. Users of this data sheet should check for themselves the Information and the suitability of the products for their purpose and not make any assumptions based on information included or omitted. Liability for loss or damage resulting from any reliance on the Information or use of it (including liability resulting from medical processing) is excluded. This will not operate to limit or restrict the Group's liability for death or personal injury resulting from the registered trademark of the Group. © Premier Farnell plc 2008.

UNLESS OTHERWISE SPECIFIED, DIMENSIONS ARE FOR REFERENCE PURPOSES ONLY.

DRAWN BY:	DATE:
Sumana	31/01/08
CHECKED BY:	DATE:
Suresh	31/01/08
APPROVED BY:	DATE:
G.Cook	15/02/08

DRAWING TITLE:							
DILAW	ind TITLE.	Straight Jack - SSMB					
SIZE	DWG NO.	M10000688	ELECTRONIC FILE 46-02V-1-TGG_DWG				

REV

Α

SCALE: NTS U.O.M.: mm (Inches) SHEET: 1 OF 2



## PART NO.

46-02V-1-TGG

REVISIONS								
ECN #	REV	DESCRIPTION	DRAWN	DATE	CHECKD	DATE	APPRVD	DATE
-	Α	RELEASED	Sumana	31/1/08	Suresh	31/1/08	G. C	15/2/08

## **Specifications:**

**Electrical:** 

Frequency Range : DC-4GHz.

Nominal Impedance : 500hms.

Maximum Working Voltage : 250V.

Proof Voltage : 500V.

Maximum VSWR : 1.3.

**Materials:** 

Bodies : Brass per JIS-C3604 Centre Contact : Brass per JIS-C3604

Insulation : PTFE per ASTM D1457 and ASTM D1710.

Mechanical:

Interface in accordance with MIL-STD-348A. For use with RG405 or similar style cable.

Cable attachment : Outer: Solder, Inner: Solder

**Environmental:** 

Operating Temperature Range : -65°C to +165°C

## **Specification Table**

Number	Description Material Finish		Part Number		
1	Body	dy Brass Gold 3μ" Minimum			
3	Insulation	PTFE	None	46-02V-1-TGG	
4	Centre Contact	Brass	Gold 30μ" Minimum	40-027-1-100	
5	Solder Nut	ומסס	Gold 3µ" Minimum		

http://www.farnell.com

http://www.newark.com

http://www.cpc.co.uk

This data sheet and its contents (the "Information") belong to the Premier Farnell Group (the "Group") or are licensed to it. No licence is granted for the use of it other than for information purposes in connection with the products to which it relates. No licence of any intellectual property rights is granted. The Information is subject to change without notice and replaces all data sheets previously supplied. The Information supplied is believed to be accurate but the Group assumes no responsibility for its accuracy or completeness, any error in or ornission from it or for any use made of it. Users of this data sheet should check for themselves the Information and the suitability of the products for their purpose and not make any assumptions based on information included or omitted. Liability for loss or damage resulting from any reliance on the Information or use of it (including liability resulting from negligence or where the Group was aware of the possibility of such loss or damage arising) is excluded. This will not operate to limit or restrict the Group's liability for death or personal injury resulting from its negligence. SPC MULTICOMP is the registered trademark of the Group. © Premier Farnell plc 2008.

UNLESS OTHERWISE
I SPECIFIED.
DIMENSIONS ARE FOR REFERENCE
FOR REFERENCE
PURPOSES ONLY.
l

TOLERANCES:

DRAWN BY:	DATE:
Sumana	31/01/08
CHECKED BY:	DATE:
Suresh	31/01/08
APPROVED BY:	DATE:
G.Cook	15/02/08

DRAWI	NG TITLE:	_		_			
		Straight Jack - SSMB					
SIZE	DWG NO.	M10000688		ELECTRONIC FILE			
Α				2V-1-TGG	_DW	G	Α
SCALE: NTS		U.O.M.: mm (Inches)		SHEET:	2	OF	2