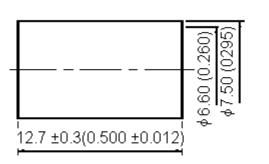
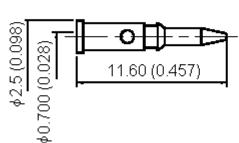


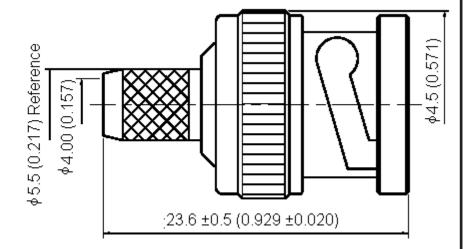
PART NO.

13-10-1 59U TGN/Z

		REVISIONS						
ECN#	REV	DESCRIPTION	DRAWN	DATE	CHECKD	DATE	APPRVD	DATE
-	А	RELEASED	Lakshmi	01/9/07	Suresh	01/9/07	G. C	18/9/07







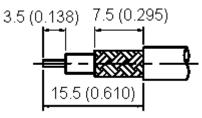
Specifications:

Bodies : Brass per JIS-C3604. Centre Contact : Brass Per JIS-C3604.

Insulation : PTFE per ASTM D1457 and ASTM D1710.

Crimp Ferrule : Brass Per JIS-C2700.

Part to be clean and free of burrs.



Stripping Dimension

Dimensions: Millimetres (Inches)

This data sheet and its contents (the "Information") belong to the Premier Farnell Group (the "Group") or are licensed to it. No licence is granted for the use of it other than for information purposes in connection with the products to which it relates. No licence of any intellectual property rights is granted. The Information is subject to change without notice and replaces all data sheets previously supplied. The Information supplied is believed to be accurate but the Group assumes no responsibility for its accuracy or completeness, any error in or omission from it or for any use made of it. Users of this data sheet should check for themselves the Information and the suitability of the products for their purpose and not make any assumptions based on information included or omitted. Liability for loss or damage resulting from any reliance on the Information or use of it (including liability resulting from the possibility of such loss or damage arising) is excluded. This will not operate to limit or restrict the Group's liability for death or personal injuny resulting from its negligence. SPC MULTICOMP is the registered trademark of the Group. © Premier Farnell pic 2007.

TOLLIVAINGLS.	DICA
UNLESS OTHERWISE	Laks
SPECIFIED,	CHE
DIMENSIONS ARE FOR REFERENCE	Sures
PURPOSES ONLY.	APPF

DRAWN BY:	DATE:
Lakshmi	01/09/07
CHECKED BY:	DATE:
Suresh	01/09/07
APPROVED BY:	DATE:
G.Cook	18/09/07

	DRAWING TITLE:								
				13-10-1 59U TGN/Z					
	size A	DWG NO.	ľ	V10000467	10000467 ELECTRONIC FILE 1169603_DWG				REV A
SCALE: NTS				U.O.M.: mm (Inches)		SHEET:	1	OF	2



PART NO.

13-10-1 59U TGN/Z

		REVISIONS						
ECN#	REV	DESCRIPTION	DRAWN	DATE	CHECKD	DATE	APPRVD	DATE
-	А	RELEASED	Lakshmi	01/9/07	Suresh	01/9/07	G. C	18/9/07

Specification Table

Number	Description	Material	Finish	Part Number	
1	Body	Brass			
2	Washer	DIASS	Niekal 400" Minimum		
3	Spring Washer	SK-5	Nickel 100μ" Minimum		
4	Washer	Brass			
5	Gasket	Rubber None PTFE		13-10-1 59U TGN/2	
6	Insulation				
7	Shell	Zinc	Niekol 400" Minimum		
8	Crimp Ferrule	Droop	Nickel 100μ" Minimum		
9	Centre Contact	Brass	Gold		

http://www.farnell.com

http://www.newark.com

http://www.cpc.co.uk

This data sheet and its contents (the "Information") belong to the Premier Farnell Group (the "Group") or are licensed to it. No licence is granted for the use of it other than for information purposes in connection with the products to which it relates. No licence of any intellectual property rights is granted. The Information is subject to change without notice and replaces all data sheets previously supplied. The Information supplied is believed to be accurate but the Group assumes no responsibility for its accuracy or completeness, any error in or omission from it or for any use made of it. Users of this data sheet should check for themselves the Information and the suitability of the products for their purpose and not make any assumptions based on information included. data sneet should check for themselves the information and the Sultability of the prod-ucts for their purpose and not make any assumptions based on information included or omitted. Liability for loss or damage resulting from any reliance on the Information or use of it (including liability resulting from negligence or where the Group was aware of the possibility of such loss or damage arising) is excluded. This will not operate to limit or restrict the Group's liability for death or personal injury resulting from its negligence. SPC MULTICOMP is the registered trademark of the Group. © Premier Famell pic 2007.

TOLLIVANCES.
UNLESS OTHERWISE SPECIFIED, DIMENSIONS ARE FOR REFERENCE PURPOSES ONLY.

DRAWN BY:	DATE:
Lakshmi	01/09/07
CHECKED BY:	DATE:
Suresh	03/07/07
APPROVED BY:	DATE:
G.Cook	18/09/07

	DRAWING TITLE:								
				13-10-1 59U TGN/Z					
	size A	DWG NO.	ſ	V10000467		TRONIC FIL 9603_DW			REV A
SCALE: NTS		LLOM: mm (Inches)		SHFFT.	2	ΩF	2		