

PART NO.

MC09 Series

REVISIONS								
ECN #	ECN # REV DESCRIPTION		DRAWN	DATE	CHECKD	DATE	APPRVD	DATE
-	- A RELEASED		Veena	21/11/08	Suresh	21/11/08	Farnell	05/12/08

# MC09150-G MC09250-G 1.57 (40) Square 2.36 (60) 0.40 (10.16) (2) Places 1.26 (32) Square 19.7 (50) Section A - A - 0.177 (4.50) (4) Places 0.25 (1.78) 0.17 (4.3) Diameter Typical 4 Holes 0.19 (4.75) Dimensions: Inches (Millimetres)

This data sheet and its contents (the "Information") belong to the Premier Farnell Group (the "Group") or are licensed to it. No licence is granted for the use of it other than for information purposes in connection with the products to which it relates. No licence of any intellectual property rights is granted. The Information is subject to change without notice and replaces all data sheets previously supplied. The Information supplied is believed to be accurate but the Group assumes no responsibility for its accuracy or completeness, any error in or omission from it or for any use made of it. Users of this data sheet should check for themselves the Information and the suitability of the products for their purpose and not make any assumptions based on information included or omitted. Liability for loss or damage resulting from any reliance on the Information or use of it (including liability resulting from negligence or where the Group was aware of the possibility of such loss or damage arising) is excluded. This will not operate to limit or restrict the Group's liability for death or personal injury resulting from its negligence.

SPC MULTICOMP is the registered trademank of the Group. © Premier Farnell pic 2008.

TOLERANCES:

UNLESS OTHERWISE SPECIFIED, DIMENSIONS ARE FOR REFERENCE PURPOSES ONLY.

DRAWN BY:	DATE:
Veena	21/11/08
CHECKED BY:	DATE:
Suresh	21/11/08
APPROVED BY:	DATE:
Farnell	05/12/08

	DRAWI	NG TITLE:								
				Fan Finger Guard - Plastic						
	SIZE A	DWG NO.	ı	M10001857	l -	TRONIC FILE			REV A	
SCALE: NTS				U.O.M.: Inches (mm)		SHEET:	1 (	)F	3	

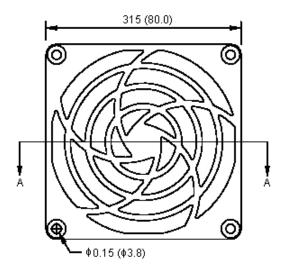


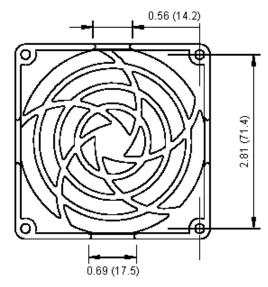
PART NO.

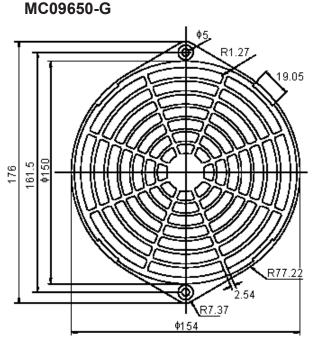
### MC09 Series

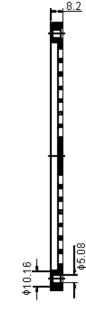
REVISIONS								
ECN #	REV	DESCRIPTION	DRAWN	DATE	CHECKD	DATE	APPRVD	DATE
-	Α	RELEASED	Veena	21/11/08	Suresh	21/11/08	Farnell	05/12/08

## MC09325-G

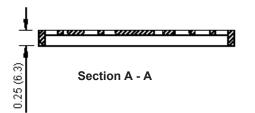








Dimensions: Millimetres



Dimensions: Inches (Millimetres)

This data sheet and its contents (the "Information") belong to the Premier Farnell Group (the "Group") or are licensed to it. No licence is granted for the use of it other than for information purposes in connection with the products to which it relates. No licence of any intellectual property rights is granted. The Information is subject to change without notice and replaces all data sheets previously supplied. The Information supplied is believed to be accurate but the Group assumes no responsibility for its accuracy or completeness, any error in or omission from it or for any use made of it. Users of this data sheet should check for themselves the Information and the suitability of the products for their purpose and not make any assumptions based on information included or omitted. Liability for loss or damage resulting from any reliance on the Information or use of it (including liability resulting from negligence or where the Group was aware of the possibility of such loss or damage arising) is excluded. This will not operate to limit or restrict the Group's liability for death or personal injury resulting from its negligence.

SPC MULTICOMP is the registered trademark of the Group. © Premier Farnell pic 2008.

TOLERANCES:

UNLESS OTHERWISE SPECIFIED, DIMENSIONS ARE FOR REFERENCE PURPOSES ONLY.

DRAWN BY:	DATE:
Veena	21/11/08
CHECKED BY:	DATE:
Suresh	21/11/08
APPROVED BY:	DATE:
Farnell	05/12/08

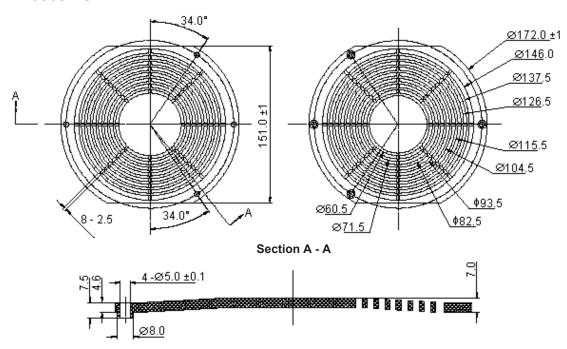
DRAWI	NG TITLE:						
Fan Finger Guard - Plastic							
SIZE A	DWG NO.	M10001857	ELECTRONIC FILE 09150G_DWG				REV A
SCAL	E: NTS	U.O.M.: Inches (mm)		SHEET:	2	OF	3



### MC09 Series

		REVISIONS						
ECN #	ECN # REV DESCRIPTION		DRAWN	DATE	CHECKD	DATE	APPRVD	DATE
-	- A RELEASED		Veena	21/11/08	Suresh	21/11/08	Farnell	05/12/08

#### MC09651-G



Dimensions: Millimetres

#### **Part Number Table**

Description	Part Number
Fan Finger Guard, Plastic, 40mm	MC09150-G
Fan Finger Guard, Plastic, 60mm	MC09250-G
Fan Finger Guard, Plastic, 80mm	MC09325-G
Fan Finger Guard, Plastic, 150mm	MC09650-G
Fan Finger Guard, Plastic, 172mm	MC09651-G

http://www.farnell.com

**RoHS** 

Compliant

http://www.newark.com

http://www.cpc.co.uk

This data sheet and its contents (the "Information") belong to the Premier Farnell Group (the "Group") or are licensed to it. No licence is granted for the use of it other than for information purposes in connection with the products to which it relates. No licence of any intellectual property rights is granted. The Information is subject to change without notice and replaces all data sheets previously supplied. The Information supplied is believed to be accurate but the Group assumes no responsibility for its accuracy or completeness, any error in or omission from it or for any use made of it. Users of this data sheet should check for themselves the Information and the suitability of the products for their purpose and not make any assumptions based on information included or omitted. Liability for loss or damage resulting from any reliance on the Information or use of it (including liability resulting from negligence or where the Group was aware of the possibility of such loss or damage arising) is excluded. This will not operate to limit or restrict the Group's liability for death or personal injury resulting from its negligence.

SPC MULTICOMP is the registered trademank of the Group. © Premier Farnell pic 2008.

TOLERANCES:

UNLESS OTHERWISE SPECIFIED, DIMENSIONS ARE FOR REFERENCE PURPOSES ONLY.

DRAWN BY:	DATE:
Veena	21/11/08
CHECKED BY:	DATE:
Suresh	21/11/08
APPROVED BY:	DATE:
Farnell	05/12/08

	DRAWI	NG TITLE:							
				Fan Finger Gu	ard -	Plastic			
SIZE DWG NO.			ı	M10001857	ELECTRONIC FILE 09150G_DWG				REV A
SCALE: NTS			U.O.M.: Inches (mm)		SHEET:	3	O	= 3	